

GCSE Maths – Geometry and Measures

Arc Length and Area of Sector

Worksheet

WORKED SOLUTIONS

This worksheet will show you how to work out different types of arc length and sector area questions. Each section contains a worked example, a question with hints and then questions for you to work through on your own.

This work by <u>PMT Education</u> is licensed under <u>CC BY-NC-ND 4.0</u>

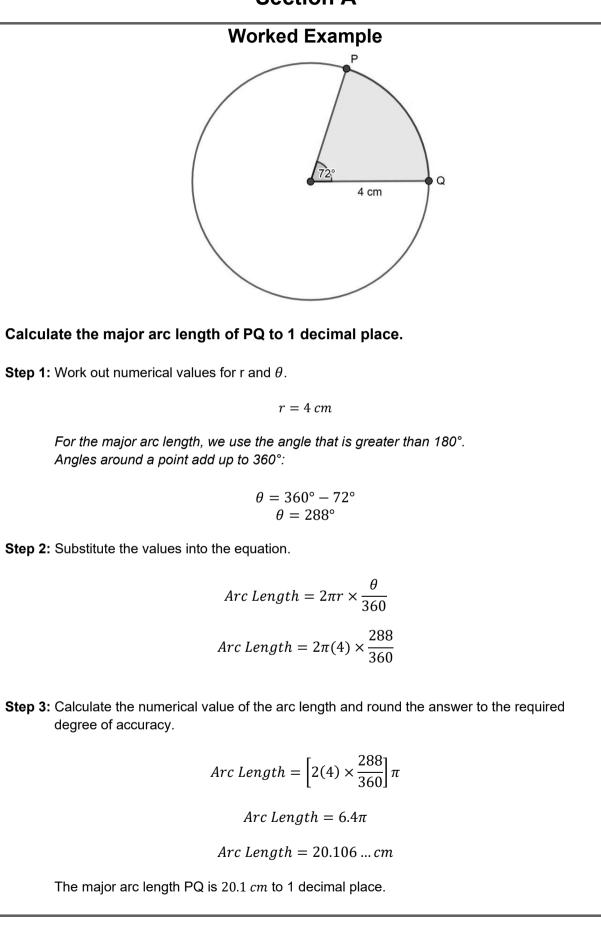






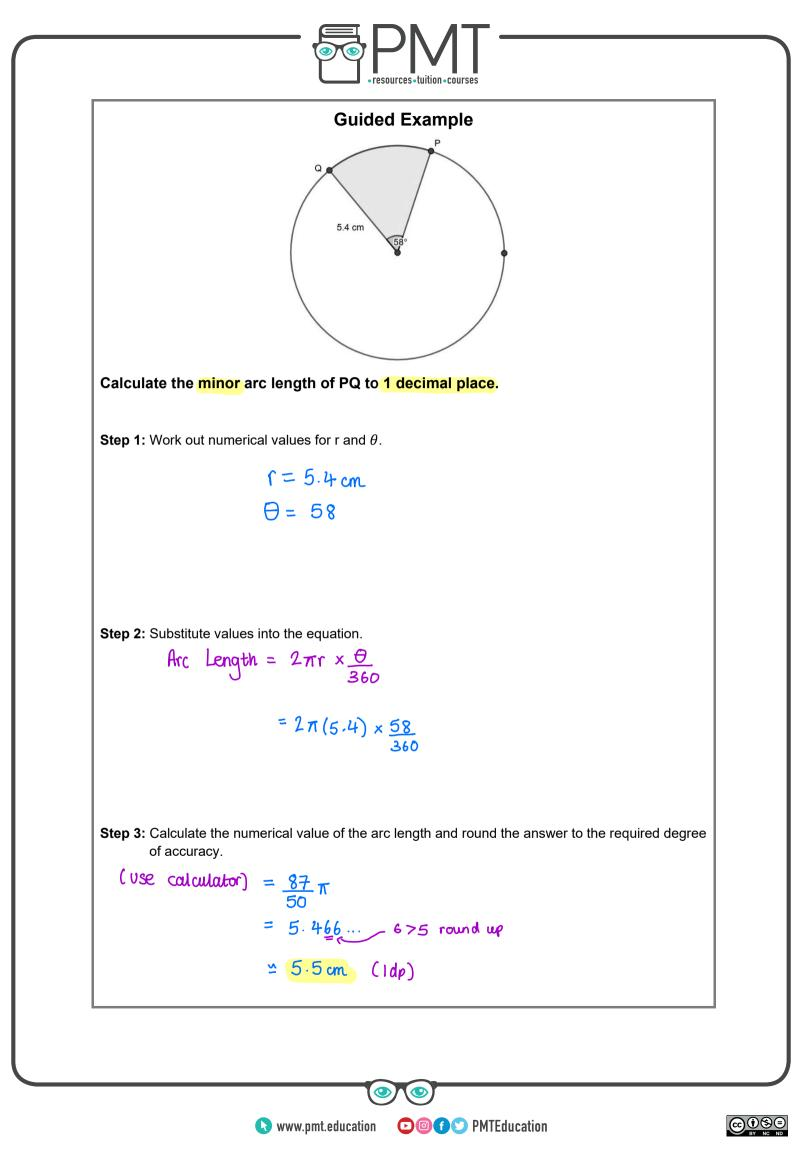


Section A



www.pmt.education

D O

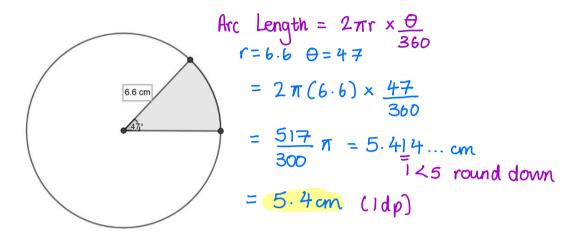




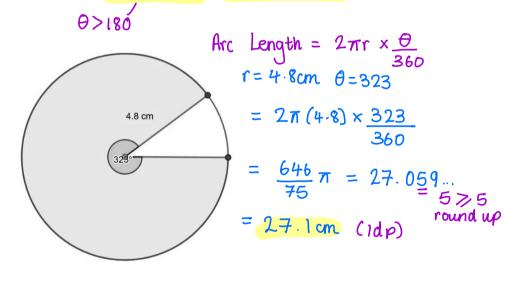
Now it's your turn!

If you get stuck, look back at the worked and guided examples.

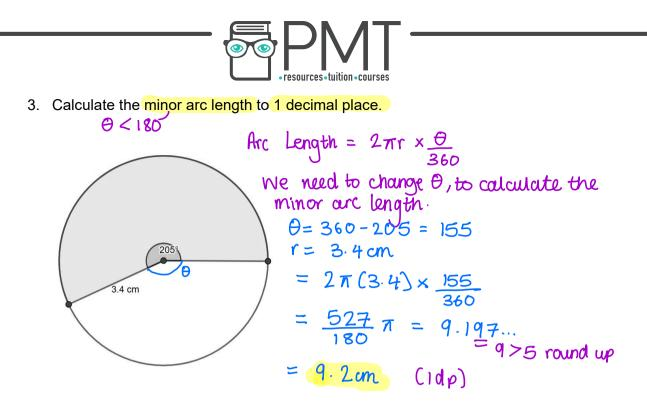
1. Calculate the minor arc length to 1 decimal place



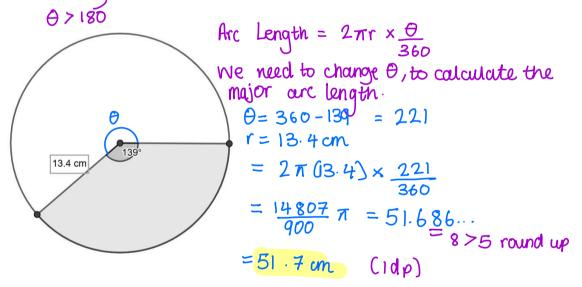
2. Calculate the major arc length to 1 decimal place.



D O



4. Calculate the major arc length to 1 decimal place.



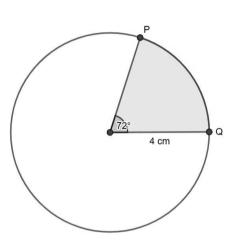
D O

www.pmt.education



Section B

Worked Example



Calculate the area of the major sector to 1 decimal place.

Step 1: Work out numerical values for r and θ .

 $r = 4 \ cm$

For the major sector, we use the angle that is greater than 180°.

$$\theta = 360^{\circ} - 72^{\circ}$$

 $\theta = 288^{\circ}$

Step 2: Substitute values into the equation.

$$Area = \pi r^2 \times \frac{\theta}{360}$$
$$Area = \pi (4)^2 \times \frac{288}{360}$$

Step 3: Calculate the numerical value of the sector area and round the answer to the required degree of accuracy.

$$Area = \left[(16) \times \frac{288}{360} \right] \pi$$

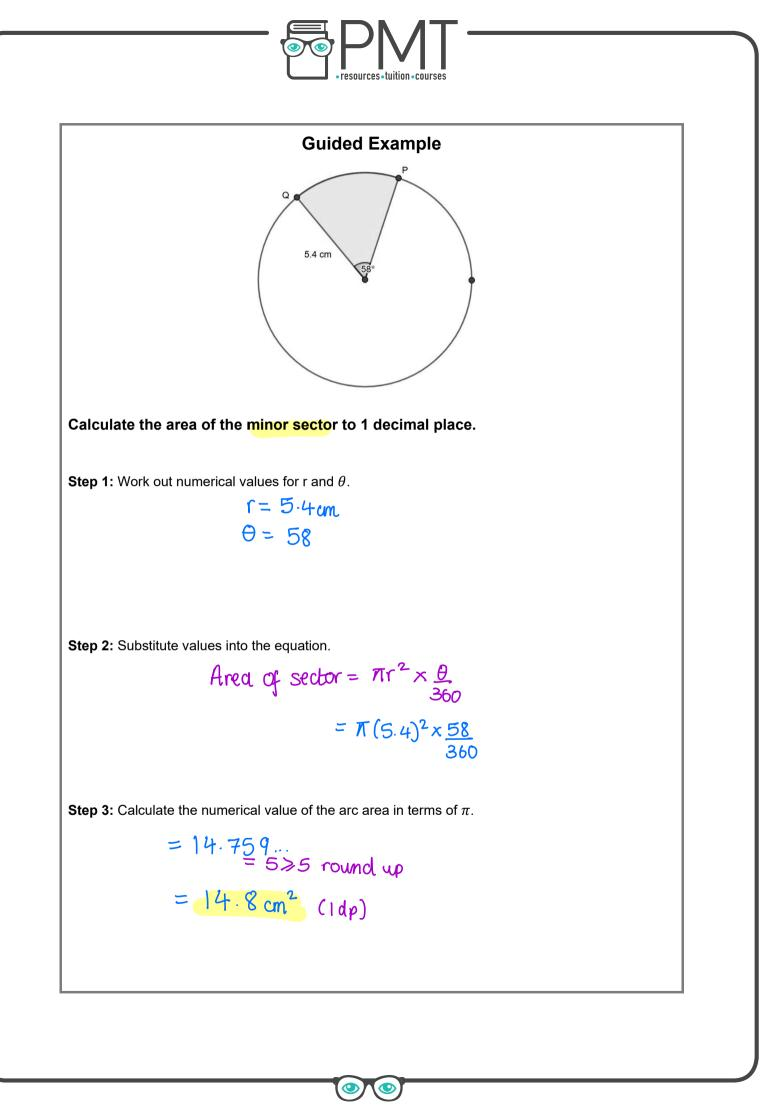
Area =
$$[12.8]\pi$$

$$Area = 40.21 \dots cm^2$$

▶ Image: Contraction PMTEducation

The area of the major arc sector is $40.2 \ cm^2$ to 1 decimal place.

Network www.pmt.education



www.pmt.education

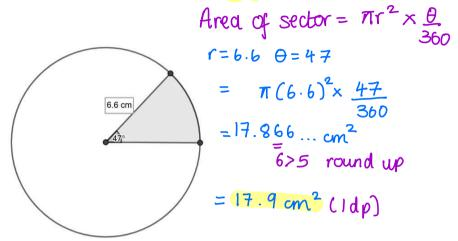




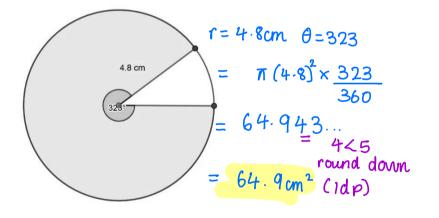
Now it's your turn!

If you get stuck, look back at the worked and guided examples.

5. Calculate the area of the minor arc sector to 1 decimal place.



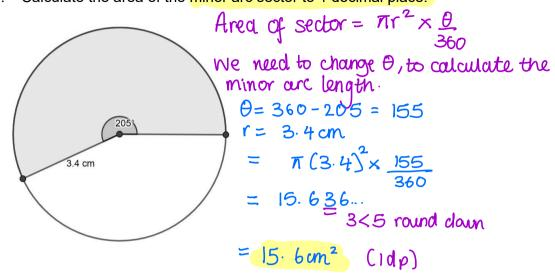
6. Calculate the area of the major arc sector to 1 decimal place.



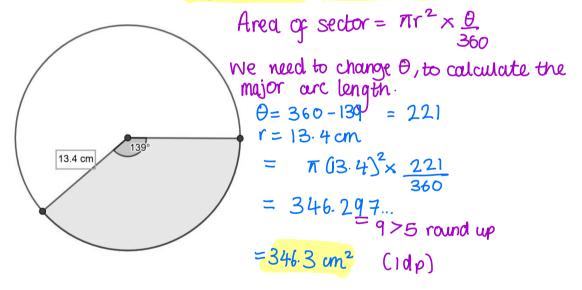




7. Calculate the area of the minor arc sector to 1 decimal place.



8. Calculate the area of the major arc sector to 1 decimal place



D O

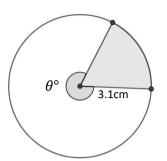
(0)

www.pmt.education



Section C

Worked Example



Calculate θ to 1 decimal place when the minor arc length is 3.5 cm

Step 1: Work out numerical values for r.

 $r = 3.1 \ cm$

For minor arc length we use the angle that is less than 180°- calling this x°

Step 2: Substitute values into the equation.

$$Arc \ Length = 2\pi r \times \frac{\theta}{360}$$
$$Arc \ Length = 2\pi (3.1) \times \frac{x}{360}$$

Step 3: Calculate the numerical value of the arc length in terms of π .

Arc Length =
$$\left[2(3.1) \times \frac{x}{360}\right] \pi$$

Arc Length = $\frac{6.2x}{360} \pi$

Step 4: Equate the arc length with the value in the question

$$3.5 = \frac{6.2x}{360}\pi$$

Step 5: Solve for the angle *x*

$$3.5 \div (\frac{6.2\pi}{360}) = x$$

64.688..° = x

Step 6: Calculate θ

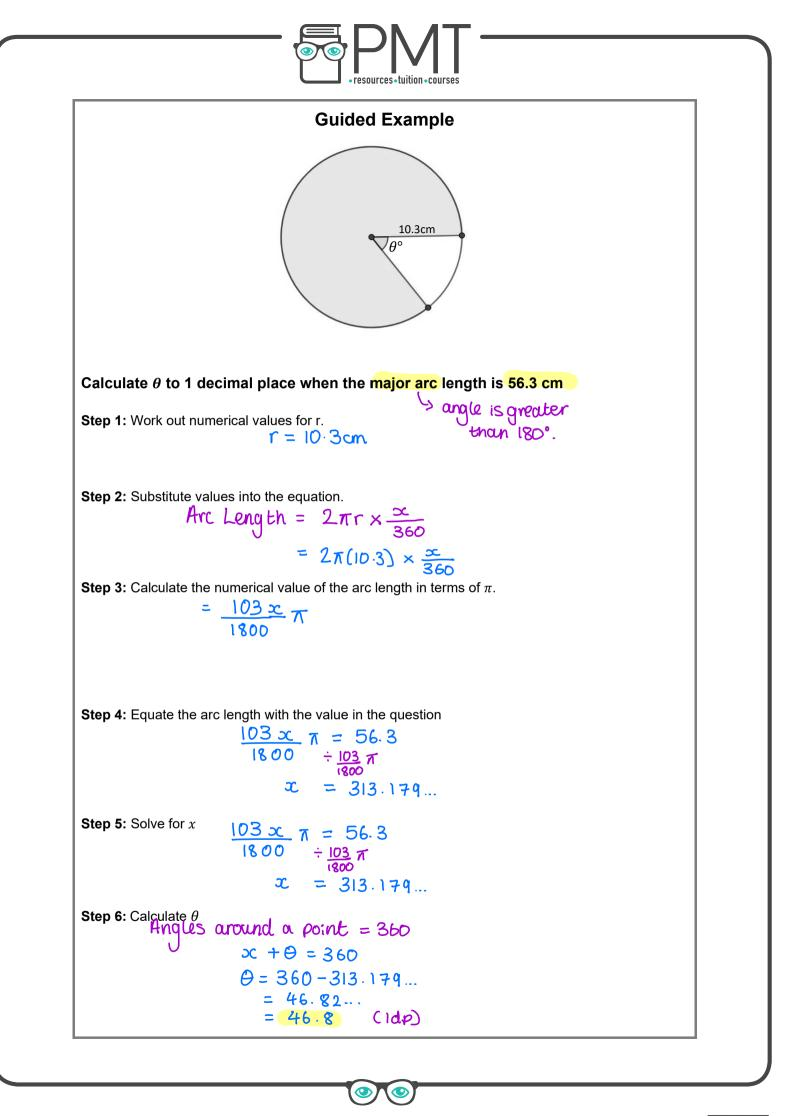
Angles around a point equal 360°

 $360 - x = \theta$ $360 - 64.688... = \theta$ $295.31... = \theta$

▶ Image: Contraction PMTEducation

 $\theta = 295.3$ to 1.d.p





www.pmt.education

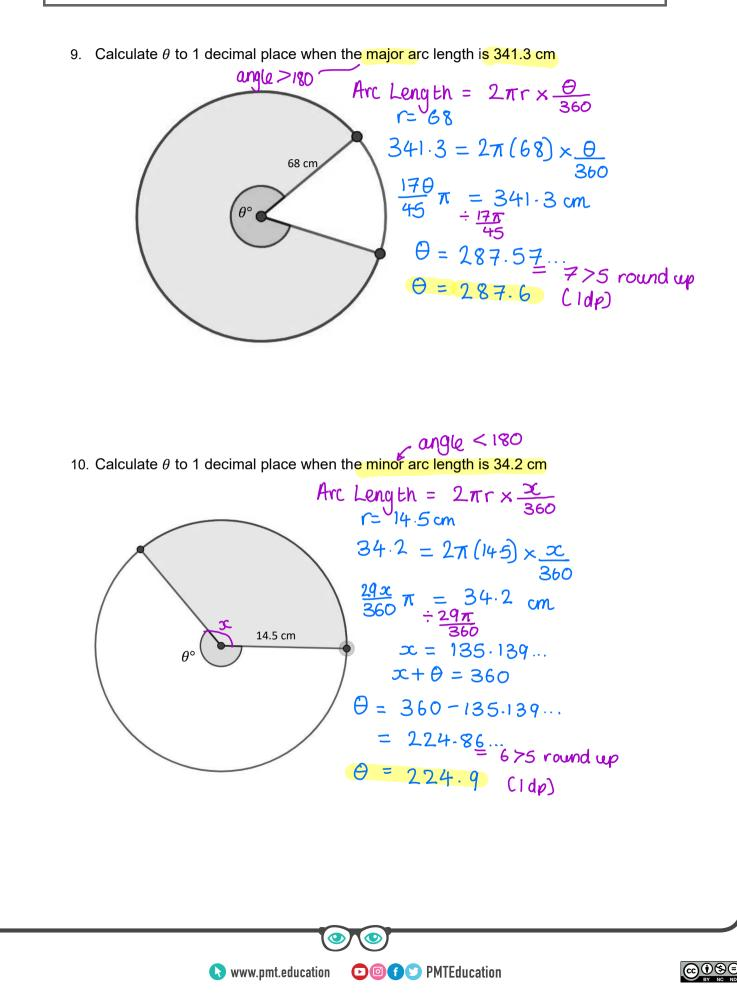
D O



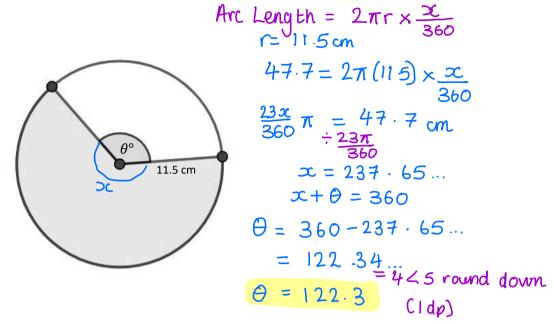


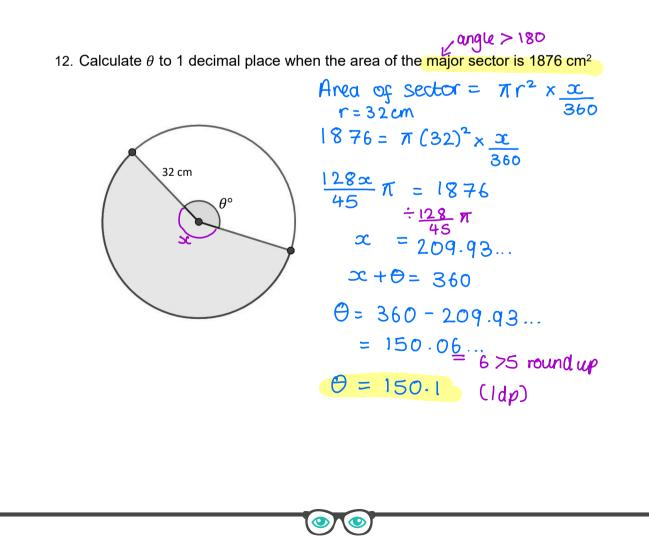
Now it's your turn!

If you get stuck, look back at the worked and guided examples.



•resources-tuition-courses angle > 180 11. Calculate θ to 1 decimal place when the major arc length is 47.7 cm





D O

www.pmt.education

