

GCSE Maths – Geometry and Measures

Area and Perimeter of 2D Shapes

Worksheet

WORKED SOLUTIONS

This worksheet will show you how to work out different types of area and perimeter of 2D shapes questions. Each section contains a worked example, a question with hints and then questions for you to work through on your own.

This work by PMT Education is licensed under CC BY-NC-ND 4.0





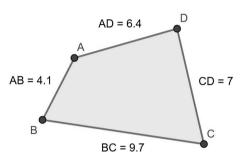




Section A

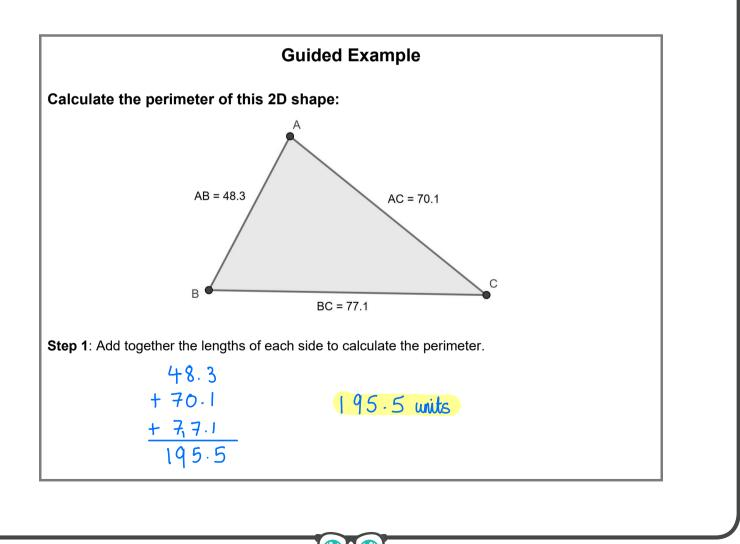
Worked Example

Calculate the perimeter of this 2D shape:



Step 1: Add together the lengths of each side to calculate the perimeter.

Perimeter = 4.1 + 9.7 + 7 + 6.4 = 27.2 units



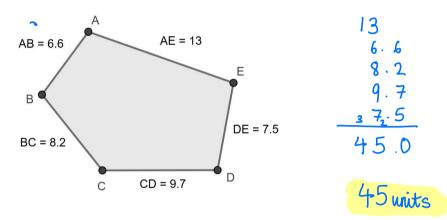
▶ Image: Contraction PMTEducation



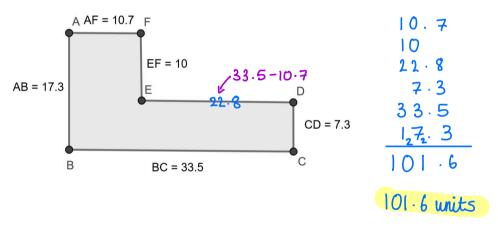


If you get stuck, look back at the worked and guided examples.

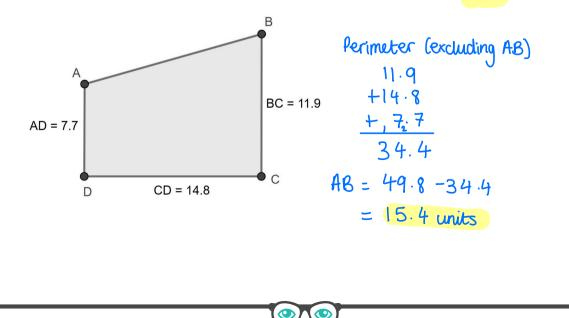
- 1. Calculate:
- a) the perimeter of this pentagon.



b) the perimeter of this composite shape.



c) the length AB, given that the perimeter of the whole shape is 49.8 units.



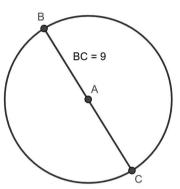




Section **B**



Calculate the circumference of the given circle:



Step 1: Calculate the diameter of the circle.

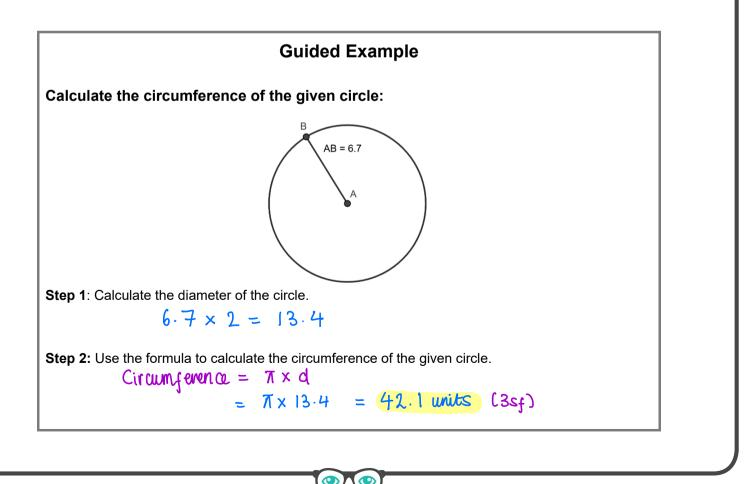
The diameter is the distance across the circle, passing through the midpoint. The line BC is the diameter here. It is already given to us as d = 9 units.

Step 2: Use the formula to calculate the circumference of the given circle.

Circumference = $\pi d = \pi \times 9 = 28.274 \dots$ units

Rounding the answer to 2 decimal places, we have

Circumference = 28.27 units.



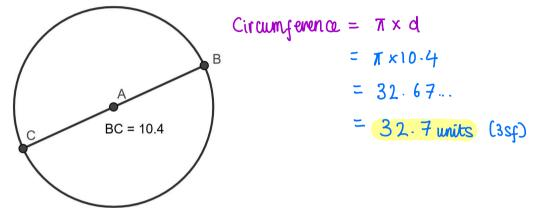
www.pmt.education



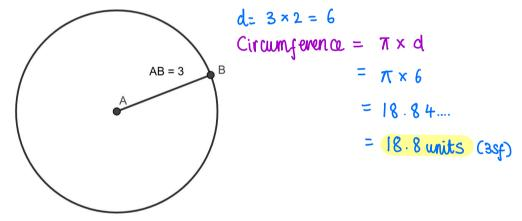


If you get stuck, look back at the worked and guided examples.

- 2. Calculate:
 - a) the circumference of the following circle with BC = 10.4.



b) the circumference of the following circle with AB = 3.



3. A circle has circumference measuring 26.55 cm. Calculate the diameter of the circle. Give your answer to 2 decimal places.

▶ Image: Contraction PMTEducation

Circumference =
$$\pi \times d$$

 $26.55 = \pi \times d$
 $\div \pi$
 $8.4511... = d$
 $d = 8.45 \text{ cm}$ (2 dp)

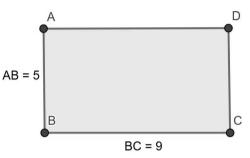
location www.pmt.education



Section C



Calculate the area of the given rectangle:



Step 1: Calculate the length and width of the quadrilateral.

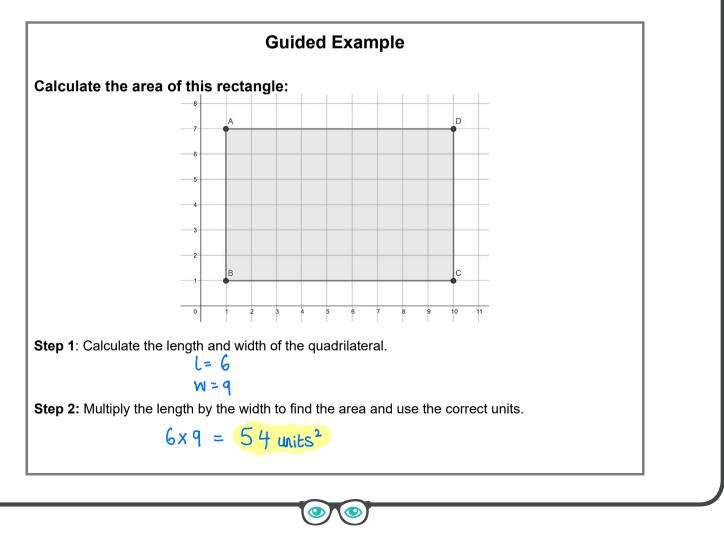
We have been given the length and width:

Length = AB = 5

$$Width = BC = 9$$

Step 2: Multiply the length by the width to find the area and use the correct units.

 $Area = Length \times Width = 5 \times 9 = 45$ units²



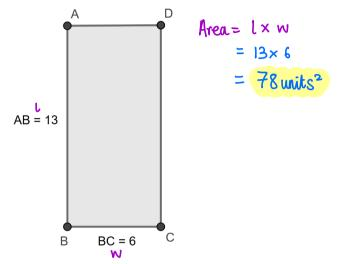
▶ Image: Contraction PMTEducation



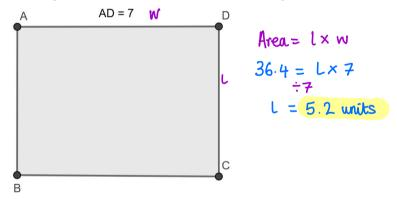


If you get stuck, look back at the worked and guided examples.

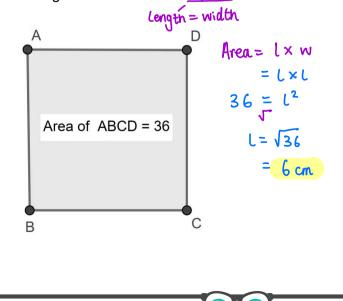
- 4. Calculate:
 - a) The area of this rectangle



b) The length of AB, if the area of this rectangle is 36.4 units²



c) The length of the sides of a square if its area is 36 cm^2



www.pmt.education

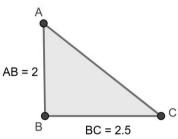
▶ Image: Contraction PMTEducation



Section D

Worked Example

Calculate the area of this triangle:



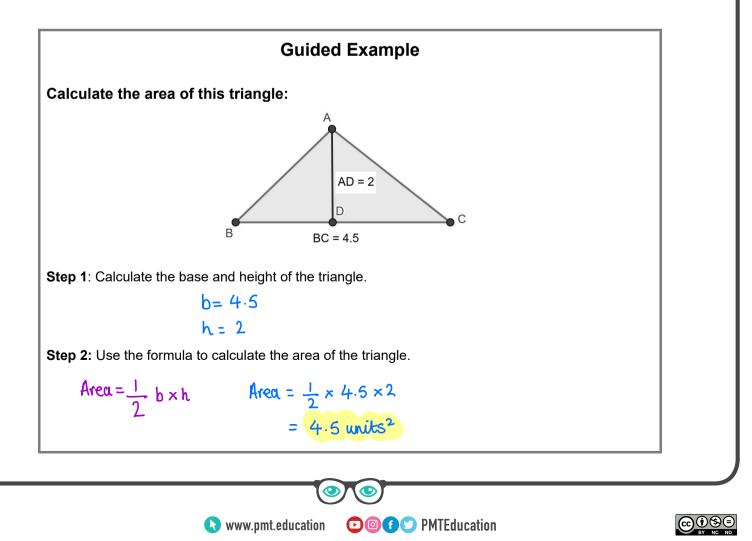
Step 1: Calculate the base and height of the triangle.

We have been given the base and height:

Base = 2.5

Step 2: Use the formula to calculate the area of the triangle.

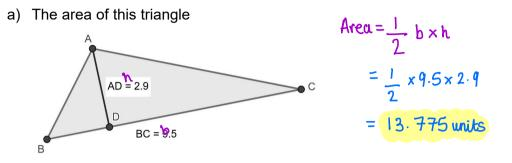
$$Area = \frac{Base \times Height}{2} = \frac{2.5 \times 2}{2} = 2.5 \text{ units}^2$$



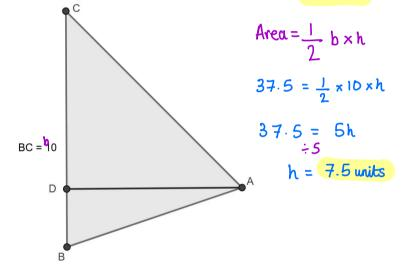


If you get stuck, look back at the worked and guided examples.

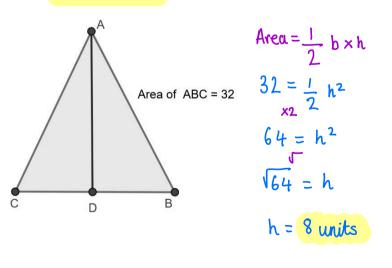
5. Calculate:



b) The height of this triangle if the area is 37.5 units²



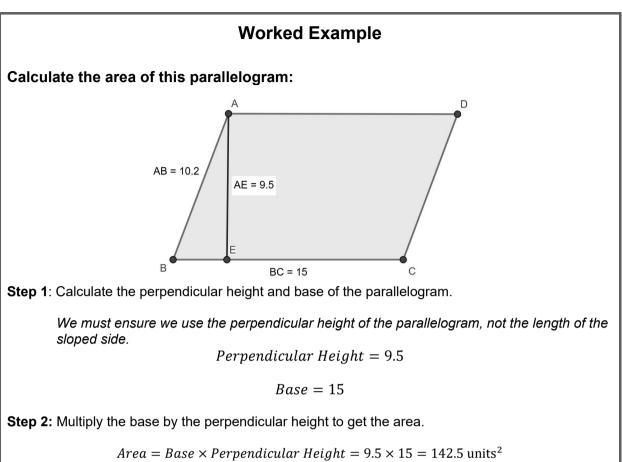
c) The base and height of this triangle if the base and height are equal in value and the area is 32 units² $\int_{b=h}^{J} b_{b=h}$

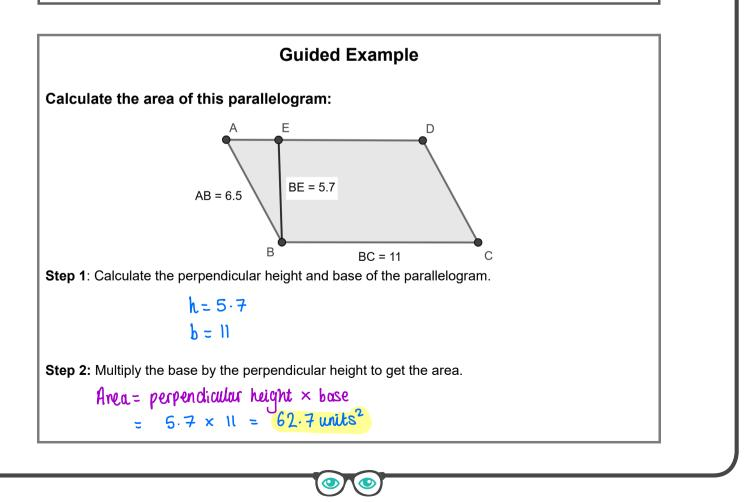






Section E



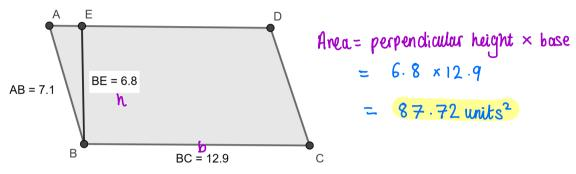


🕟 www.pmt.education

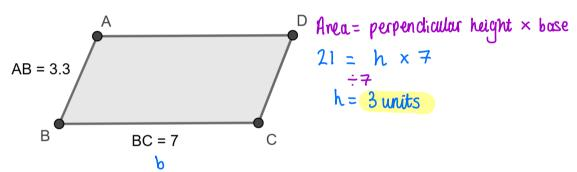


If you get stuck, look back at the worked and guided examples.

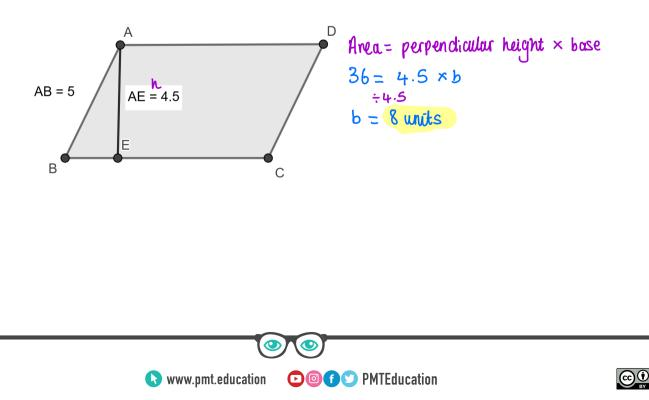
- 6. Calculate:
 - a) The area of this parallelogram



b) The height of this parallelogram if its area is 21 cm²

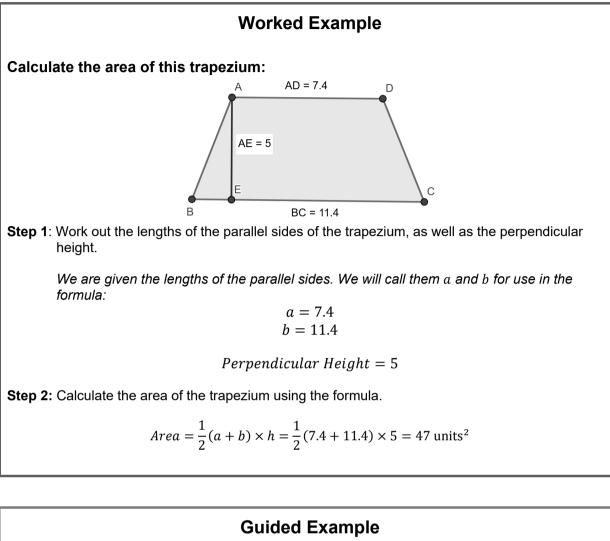


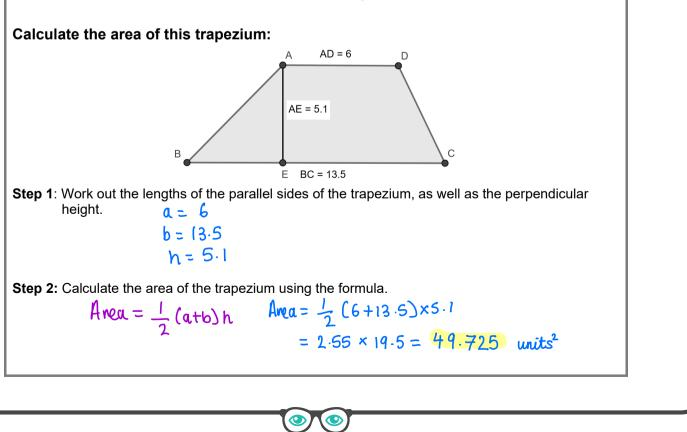
c) The base of this parallelogram if its area is 36 cm²





Section F





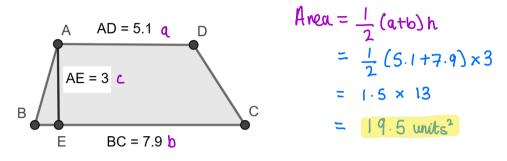
www.pmt.education



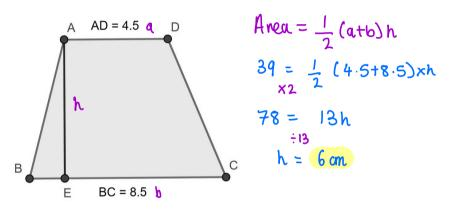


If you get stuck, look back at the worked and guided examples.

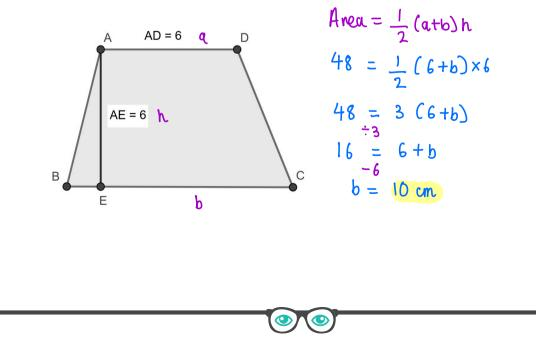
- 7. Calculate:
 - a) The area of this trapezium



b) The height of this trapezium if the area is 39 cm²



c) The length of BC if the area if 48 cm²

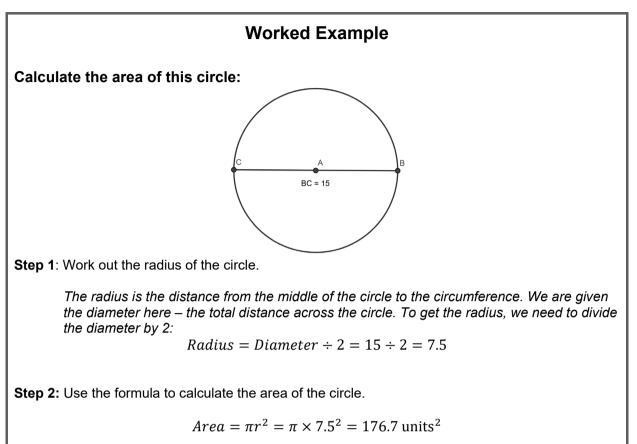


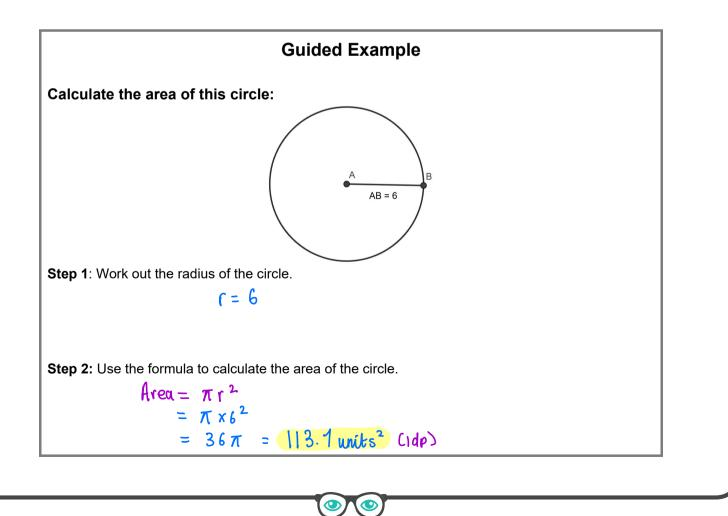
www.pmt.education





Section G





▶ Image: Contraction PMTEducation

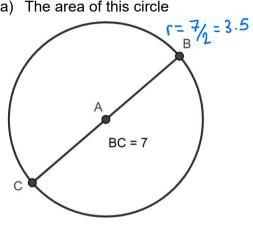
🕟 www.pmt.education





If you get stuck, look back at the worked and guided examples.

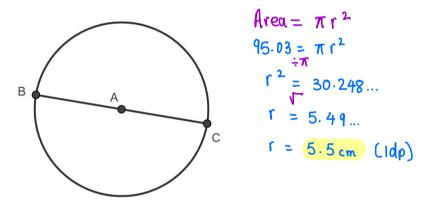
- 8. Calculate:
 - a) The area of this circle



Area =
$$\pi r^{2}$$

= $\pi \times 3.5^{2}$
= $38.48...$
= 38.5 units² (1dp)

b) The radius of this circle if the area is 95.03 cm²



c) The circumference of this circle if its area is 50.23 cm²

