

GCSE Maths – Algebra

Solving Quadratic Inequalities

(Higher Only)

Worksheet

NOTES



SOLUTIONS



This worksheet will show you how to work out different types of quadratic inequalities questions. Each section contains a worked example, a question with hints and then questions for you to work through on your own.

This work by PMT Education is licensed under CC BY-NC-ND 4.0











Section A - Higher Only

Worked Example

Solve the quadratic inequality $x^2 - 11 \ge -2x - 3$.

Present your answer on a number line.

Step 1: Rearrange the inequality so that the left-hand side of the inequality is in the form $ax^2 + bx + c$.

$$x^2 - 11 > -2x - 3$$

Add 2x to both sides of the equation:

$$x^2 + 2x - 11 \ge -3$$

Add 3 to both sides of the equation:

$$x^2 + 2x - 8 \ge 0$$

Step 2: To find the correct region of x-values, we first draw the corresponding graph. We need to find the x-intercepts of this graph by solving the corresponding quadratic equation by factorising the quadratic equation in the inequality.

$$x^{2} + 2x - 8 = 0$$

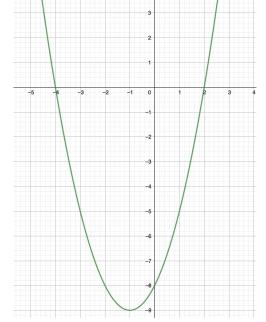
 $(x + 4)(x - 2) = 0$
 $x + 4 = 0$ or $x - 2 = 0$
 $x = -4$ or $x = 2$

The coordinates of the x –intercepts are (-4,0) and (2,0).

Step 3: Using the coordinates of the x –intercept and the y –intercept, sketch a quadratic graph equivalent to the quadratic inequality.

x -intercepts: (-4,0) and (2,0)

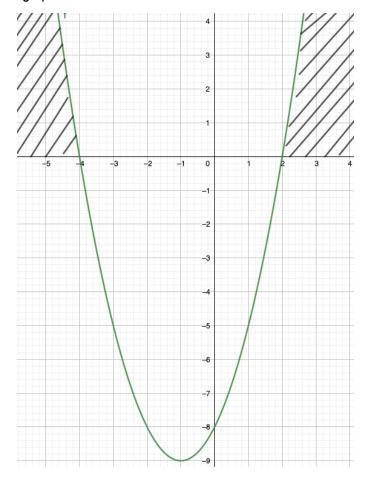
y -intercept: (0, -8)





Step 4: Identify the required region which satisfies the quadratic inequality. Shade this region on the graph.

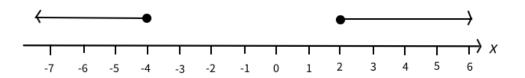
For $x^2 + 2x - 8 \ge 0$, the required region should be the area where the quadratic is greater than or equal to 0. In this case, the area should be the regions above the x -axis, as shaded in the graph below.



Step 5: Write the answer of the required region in the form of an inequality. Since the shaded regions consist of two areas, the answer should be made up of two inequalities.

The solution is $x \le -4$ or $x \ge 2$.

Step 6: Present the answer in a number line.



In the number line, we use solid filled circles to denote the fact that x=-4 and x=2 is included in the values for x.









Guided Example

Solve the inequality $2x^2 - 4x - 4 \le 6x + 8$.

Present your answer in a number line.

Step 1: Rearrange the inequality so that the left-hand side of the inequality is in the form $ax^2 + bx + c$.

Step 2: To find the correct region of x-values, we first draw the corresponding graph. We need to find the x-intercepts of this graph by solving the corresponding quadratic equation by factorising the quadratic equation in the inequality.

Step 3: Using the coordinates of the x -intercept and the y -intercept, sketch a quadratic graph equivalent to the quadratic inequality











Step 4: Identify the required region which satisfies the quadratic inequality. Shade this region on the graph.
Step 5: Write the answer of the required region in the form of an inequality. Since the shaded regions consist of two areas, the answer should be made up of two inequalities.
Step 6: Present the answer in a number line.











Now it's your turn!If you get stuck, look back at the worked and guided examples.

1. Solve the following inequalities and present your answer in a number line.

a)
$$3x^2 + 2x < 14 + 2x^2 - 3x$$

b) $x^2 + 5 > 30$





c)
$$-2x^2 + 4 \ge x^2 + 9x - 8$$

d)
$$x^2 + 12 \ge -7x + 2$$

