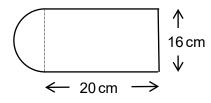
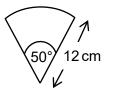
Higher Check In - 10.03 Area calculations

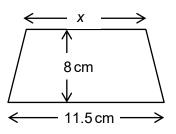
1. Calculate the total area of the shape below.



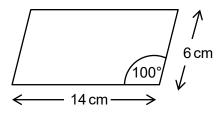
2. Calculate the area of the sector, giving your answer in terms of π .



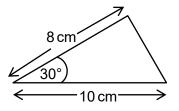
3. The area of the trapezium is 75 cm^2 . Work out the length of *x*.



- 4. A semicircle has an area of $\frac{25}{32}\pi$ cm². What is the length of its diameter?
- 5. Calculate the area of this parallelogram.



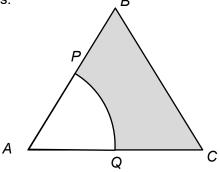
6. All says that the area of the triangle below can be worked out by calculating $\frac{8 \times 10}{2}$ giving 40 cm². Petra says that the area is 20 cm². Show that Petra is correct.



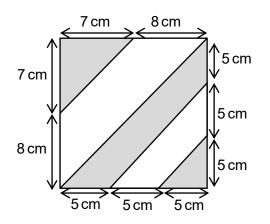




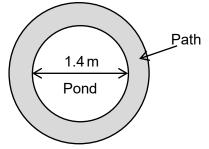
The diagram shows an equilateral triangle ABC with side length 12 cm. P is the midpoint of AB and Q is the midpoint of AC. Show that the shaded area is 43.5 cm² to 3 significant figures.



8. Show that the total shaded area is $99.5 \, \text{cm}^2$.



9. The diagram represents a circular pond with a path that is 75 cm wide around it. Mr Smith is going to cover the path in gravel. One bag of gravel covers 2 m². How many bags of gravel will Mr Smith need to buy?



10. Calculate the area of a regular hexagon with sides of length 8 cm.

Extension

A rectangular paddock is to be made using 120 m of fencing.

Plot a graph with length (m) on the horizontal axis and area (m^2) on the vertical axis.

What is the largest possible area for the paddock? Explain how you worked this out from your graph. What values of length and width give the largest possible area for the paddock?





Answers

- 1. 420.5 cm²
- 2. $20\pi cm^2$
- 3. 7.25 cm
- 4. 2.5 cm
- 5. 82.7 cm²
- 6. 8 cm is the slant height not the perpendicular height. The formula $\frac{8 \times 10}{2}$ can only be used if you know the base and perpendicular height. Using Area = $\frac{1}{2}ab\sin C$ gives Area = $\frac{1}{2} \times 8 \times 10 \times \sin 30^{\circ} = 20$ cm², so Petra is correct.
- 7. Shaded area = area of triangle area of sector Shaded area = $\left(\frac{1}{2} \times 12 \times \sqrt{108}\right) - \left(\frac{1}{6} \times \pi \times 6^2\right) = 43.5042$, so 43.5 cm² to 3 sf.
- 8. Area of top left-hand grey triangle $=\frac{7 \times 7}{2} = 24.5 \text{ cm}^2$. Area of bottom right-hand grey triangle $=\frac{5 \times 5}{2} = 12.5 \text{ cm}^2$. Total area of central grey stripe $=\frac{15 \times 15}{2} - \frac{10 \times 10}{2} = 62.5 \text{ cm}^2$.

Therefore the area of the quadrilateral is $62.5 + 12.5 + 24.5 = 99.5 \text{ cm}^2$.

- 9. The area of the path is given by $\pi \times 1.45^2 \pi \times 0.7^2 = 5.07 \text{ m}^2$, so he needs 3 bags of gravel.
- 10. Divide the hexagon into 6 equilateral triangles. Area of one triangle $=\frac{1}{2} \times 8 \times 8 \times \sin 60^{\circ} = 27.71281292 \text{ cm}^2$ Total area $= 6 \times 27.71281292 = 166 \text{ cm}^2$ (3 sf)





Extension

Length (m)	5	10	15	20	25	30	35	40	45	50	55
Width (m)	55	50	45	40	35	30	25	20	15	10	5
Area (m ²)	275	500	675	800	875	900	875	800	675	500	275

The greatest area is 900 m^2 as the graph of area against length is a curve which has a maximum at (30, 900).

The greatest area is achieved when the length and width are both 30 m, that is, when the paddock is square.



We'd like to know your view on the resources we produce. By clicking on the 'Like' or 'Dislike' button you can help us to ensure that our resources work for you. When the email template pops up please add additional comments if you wish and then just click 'Send'. Thank you.

OCR Resources: the small print

OCR's resources are provided to support the teaching of OCR specifications, but in no way constitute an endorsed teaching method that is required by the Board, and the decision to use them lies with the individual teacher. Whilst every effort is made to ensure the accuracy of the content, OCR cannot be held responsible for any errors or omissions within these resources. We update our resources on a regular basis, so please check the OCR website to ensure you have the most up to date version.

© OCR 2015 - This resource may be freely copied and distributed, as long as the OCR logo and this message remain intact and OCR is acknowledged as the originator of this work.

OCR acknowledges the use of the following content: Maths and English icons: Air0ne/Shutterstock.com





Assessment Objective	Qu.	Торіс	R	Α	G
AO1	1	Apply area formulae to find the area of a composite 2D shape			
AO1	2	Find the area of a sector			
AO1	3	Use the area formula for a trapezium			
AO1	4	Find the diameter of a semicircle given the area			
AO1	5	Find the area of a parallelogram using the area sine rule			
AO2	6	Apply the sine rule to find the area of a triangle			
AO2	7	Find a shaded area using area formulae			
AO2	8	Find the area of a composite shape using area formulae			
AO3	9	Solve a real life problem involving area of a circle			
AO3	10	Find the area of a regular polygon by splitting it into triangles			

Assessment Objective	Qu.	Торіс		Α	G
AO1	1	Apply area formulae to find the area of a composite 2D shape			
AO1	2	Find the area of a sector			
AO1	3	Use the area formula for a trapezium			
AO1	4	Find the diameter of a semicircle given the area			
AO1	5	Find the area of a parallelogram using the area sine rule			
AO2	6	Apply the sine rule to find the area of a triangle			
AO2	7	Find a shaded area using area formulae			
AO2	8	Find the area of a composite shape using area formulae			
AO3	9	Solve a real life problem involving area of a circle			
AO3	10	Find the area of a regular polygon by splitting it into triangles			

Assessment Objective	Qu.	Торіс		Α	G
AO1	1	Apply area formulae to find the area of a composite 2D shape			
AO1	2	Find the area of a sector			
AO1	3	Use the area formula for a trapezium			
AO1	4	Find the diameter of a semicircle given the area			
AO1	5	Find the area of a parallelogram using the area sine rule			
AO2	6	Apply the sine rule to find the area of a triangle			
AO2	7	Find a shaded area using area formulae			
AO2	8	Find the area of a composite shape using area formulae			
AO3	9	Solve a real life problem involving area of a circle			
AO3	10	Find the area of a regular polygon by splitting it into triangles			

Assessment Objective	Qu.	Торіс	R	Α	G
AO1	1	Apply area formulae to find the area of a composite 2D shape			
AO1	2	Find the area of a sector			
AO1	3	Use the area formula for a trapezium			
AO1	4	Find the diameter of a semicircle given the area			
AO1	5	Find the area of a parallelogram using the area sine rule			
AO2	6	Apply the sine rule to find the area of a triangle			
AO2	7	Find a shaded area using area formulae			
AO2	8	Find the area of a composite shape using area formulae			
AO3	9	Solve a real life problem involving area of a circle			
AO3	10	Find the area of a regular polygon by splitting it into triangles			



