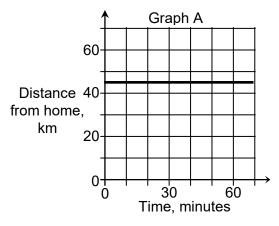
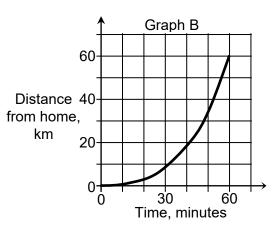


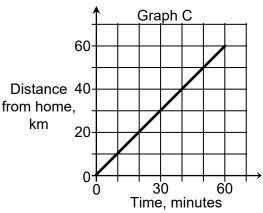
## Topic Test 1 (20 minutes)

## Direct and Inverse proportion - Higher

1 Here are three graphs.







Match each graph to a car.

[2 marks]

Graph ...... shows a car travelling at a steady speed.

Graph ..... shows a car that is not moving.

Graph ...... shows a car whose speed is gradually increasing.

**2** For any rectangle area = length  $\times$  width

When the area of a rectangle is doubled and the length is also doubled, what happens to the width?

Circle your answer.

[1 mark]

Doubles

Stays the same

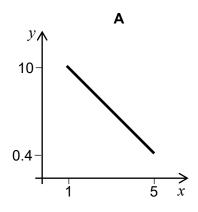
Halves

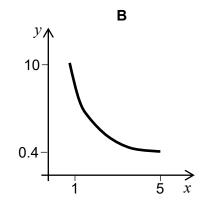
Quadruples

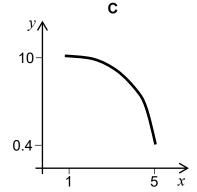
3  $y = \frac{10}{x^2}$  for values of x from 1 to 5

Which sketch graph is correct? Circle the correct letter.

[1 mark]







 $y = \frac{k}{x^2}$ 

When x = 4,  $y = \frac{1}{2}$ 

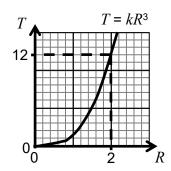
Work out the value of y when x = 2

[2 marks]

Answer

There The nu When	cales for a concert go online on a website at 9 am.  The 2400 tickets for sale.  The amber of tickets sold is directly proportional to the number of seconds after sold logs on 550 tickets have been sold.  The action is a second out at 9.08 am		
Work o	out the time that Julia logged on to the website.	[3 mar	
	Answer	_ am	
sphere	cass of a sphere, $M$ , is directly proportional to $r^3$ , where $r$ is the radius of the $r$ in cm $r$ = 10 cm, $M$ = 200 grams.	•	
Work	out the mass of a sphere, made of the same material, with a radius of 15 cn	ղ <b>[3 mar</b> l	
	Answer	grams	

**7** The graph shows the relationship between T and R.



**7 (a)** Work out the value of T when R = 4

[3	marks]
----	--------

Answer \_\_\_\_\_

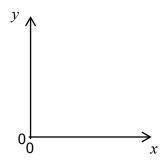
**7 (b)** Work out the value of R when T = 32 Give your answer to 3 significant figures.

[1 mark]

Answer \_\_\_\_\_

Sketch the graph of  $y = \frac{1}{x}$  for positive x values.





**9** The time, *T*, taken for a journey of a fixed distance is inversely proportional to the average speed, *S*.

When  $S = S_1 \quad T = T_1$ 

On another journey, the speed S<sub>1</sub> is increased by 40%

Work out the time taken for this journey.

Give your answer as a fraction of  $T_1$ 

[3 marks]				
	FΩ			_ 1
	1.5	m	ark	C I

Answer	