

UNIVERSITY OF CAMBRIDGE INTERNATIONAL EXAMINATIONS General Certificate of Education Advanced Subsidiary Level and Advanced Level

CANDIDATE NAME					
CENTRE NUMBER			CANDIDATE NUMBER		



CHEMISTRY 9701/43

Paper 4 Structured Questions

October/November 2012

2 hours

Candidates answer on the Question Paper.

Additional Materials: Data Booklet

READ THESE INSTRUCTIONS FIRST

Write your Centre number, candidate number and name on all the work you hand in.

Write in dark blue or black pen.

You may use a soft pencil for any diagrams, graphs or rough working.

Do not use staples, paper clips, highlighters, glue or correction fluid.

DO NOT WRITE IN ANY BARCODES.

Section A

Answer all questions.

Section B

Answer all questions.

You may lose marks if you do not show your working or if you do not use appropriate units.

A Data Booklet is provided.

At the end of the examination, fasten all your work securely together.

The number of marks is given in brackets [] at the end of each question or part question.

For Examiner's Use				
1				
2				
3				
4				
5				
6				
7				
8				
Total				

This document consists of 17 printed pages and 3 blank pages.



Section A

For Examiner's Use

Answer all the questions in the spaces provided.

I	(a)	Write down what you would see, and write equations for the reactions that occur, when magnesium chloride, aluminium chloride and silicon tetrachloride are separately mixed with water.
		magnesium chloride
		aluminium chloride
		silicon tetrachloride
		[5]
	(b)	Sodium chloride is traditionally added to a particular meat product. In response to the evidence that sodium chloride can lead to high blood pressure, the manufacturers have replaced the sodium chloride with a mixture of sodium and potassium chlorides. 100 g of the meat product usually contains about 2 g of the chloride mixture. A particular meat product contains 1.10 g of sodium chloride and 0.90 g potassium chloride in 100 g.
		(i) Calculate the number of moles of chloride ions in 100 g of this meat product.
		The amount of chloride in the meat product can be found by titration with silver nitrate solution.
		(ii) Write the ionic equation, including state symbols, for the reaction between aqueous sodium chloride and aqueous silver nitrate.

The chlorides from 100 g meat product are extracted into water and the solution made up to 1000 cm³ in a volumetric flask. A 10.0 cm³ portion of this solution is then titrated with 0.0200 mol dm⁻³ silver nitrate solution to precipitate the chloride.

For Examiner's Use

(iii) Calculate the volume of 0.0200 mol dm⁻³ silver nitrate solution that would be required if this titration were carried out on 100 g of the particular meat product described above.

[5]

- (c) The iodination of benzene requires the presence of nitric acid.
 - (i) Using bond enthalpies from the *Data Booklet*, calculate the enthalpy change for the following reaction.

(ii) Nitric acid reacts with hydrogen iodide according to the following unbalanced equation.

......HI +
$$HNO_3 \rightarrowI_2 +N_2O_3 +H_2O_3$$

Balance this equation, and describe how the oxidation numbers of nitrogen and iodine have changed during the reaction.

nitrogeniodine

[4]

[Total: 14]

For

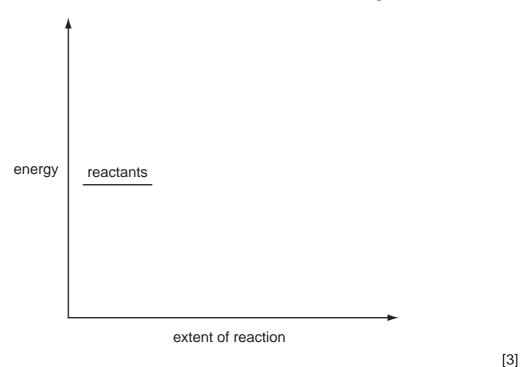
Examiner's Use

2

Nitr	oger	oxides in the atmosphere are homogeneous catalysts in the formation of acid rain.
(a)	Wh	at is meant by the following terms?
	cat	alyst
	hor	nogeneous
		[2]
<i>(</i> 1.)	4 0	
(b)	(1)	State a major source of nitrogen oxides in the atmosphere, explaining how they are formed.
	(ii)	Use equations to describe the chemical role played by nitrogen oxides in the formation of acid rain.
		[5]

(c) Use the following axes to draw a fully labelled reaction pathway diagram showing the effect of a catalyst on an exothermic reaction. Label the ΔH and $E_{\rm a}$ values.

For Examiner's Use



[Total: 10]

For

Examiner's Use

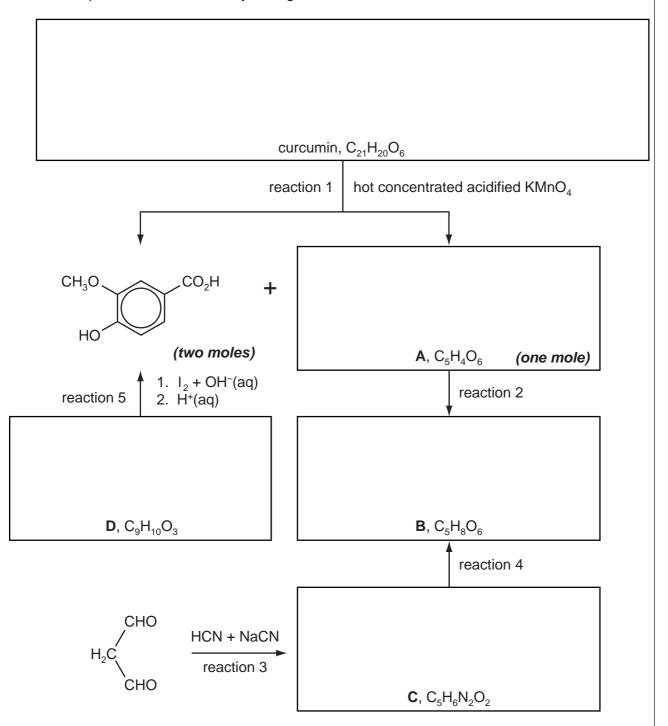
3	(a)	Con	Complete the following electronic configuration of the Cu ²⁺ ion.						
		1s ²	2s ² 2p ⁶ [1]						
	(b)		free, gas-phase transition metal ion, the d-orbitals all have the same energy, but in the ion is in a complex the orbitals are split into two energy levels.						
		(i)	Explain why this happens.						
		(ii)	How does this splitting help to explain why transition metal complexes are often coloured?						
		(iii)	Why does the colour of a transition metal complex depend on the nature of the ligands surrounding the transition metal ion?						
			[5]						
	(c)	Dra	w a fully-labelled diagram of the apparatus you could use to measure the E° of a cell						
	(-/		posed of the Fe ³⁺ /Fe ²⁺ electrode and the Cu ²⁺ /Cu electrode.						

[5]

(d)		$e^{-E^{\circ}}$ for Cu^{2+}/Cu is +0.34 V. When $NH_3(aq)$ is added to the electrode solution, the ctrode changes.	For Examiner's Use
	(i)	Describe the type of reaction taking place between Cu ²⁺ (aq) and NH ₃ (aq).	
	(ii)	Write an equation for the reaction.	
	(iii)	Describe the change in the colour of the solution.	
	(iv)	Predict and explain how the $E_{ m electrode}$ might change on the addition of NH $_3$ (aq).	
		[4]	
(e)		nling's reagent is an alkaline solution of Cu ²⁺ ions complexed with tartrate ions. It is ed in organic chemistry to test for a particular functional group.	
	(i)	Name the functional group involved.	
	(ii)	Describe the appearance of a positive result in this test.	
	(iii)	Write an equation for the reaction between Cu ²⁺ and OH ⁻ ions and a two-carbon compound containing the functional group you named in (i) .	
		[3]	
(f)	son Cal	olution containing a mixture of tartaric acid and its sodium salt is used as a buffer in the pre-prepared food dishes. It is containing 0.50 mol dm $^{-3}$ of tartaric acid and 0.80 mol dm $^{-3}$ distributed in tartrate. It is acid and 0.80mol dm^{-3} (tartaric acid) = $9.3 \times 10^{-4} \text{mol dm}^{-3}$]	
		pH =[2]	
		[Total: 20]	

The compound responsible for the yellow colour of the spice turmeric is curcumin. Its molecular structure can be deduced from the following series of reactions. The CH₃O – group that is present in curcumin may be regarded as unreactive.

For Examiner's Use



Curcumin and compounds **A** and **D** all react with 2,4-dinitrophenylhydrazine reagent.

Compounds **A** and **B** effervesce with $Na_2CO_3(aq)$, but curcumin, and compounds **C** and **D**, do not.

Curcumin reacts with Br₂(aq) and with cold dilute acidified KMnO₄

For Examiner's Use

(a)	(i)	Name the functional group common to curcumin and compounds A and D .
	(ii)	Name the functional group common to compounds A and B .
		[2]
(b)	(i)	Suggest the structures of compounds ${\bf B},{\bf C}$ and ${\bf D},$ and draw their structural formulae in the relevant boxes opposite.
	(ii)	Suggest suitable reagents and conditions for reaction 4.
		[4]
(c)	(i)	Name the <i>type of reaction</i> for reaction 2.
	(ii)	Suggest a reagent for reaction 2.
,	(iii)	Suggest the structure of compound A , and draw its structural formula in the relevant box opposite.
(d)	(i)	Name the functional group in curcumin that reacts with cold dilute acidified KMnO ₄ .
	(ii)	Name two functional groups in curcumin that react with Br ₂ (aq).
		[2]
(e)		gest a structure for curcumin and draw its structural formula in the relevant box osite.
		[Total: 13]

For Examiner's Use

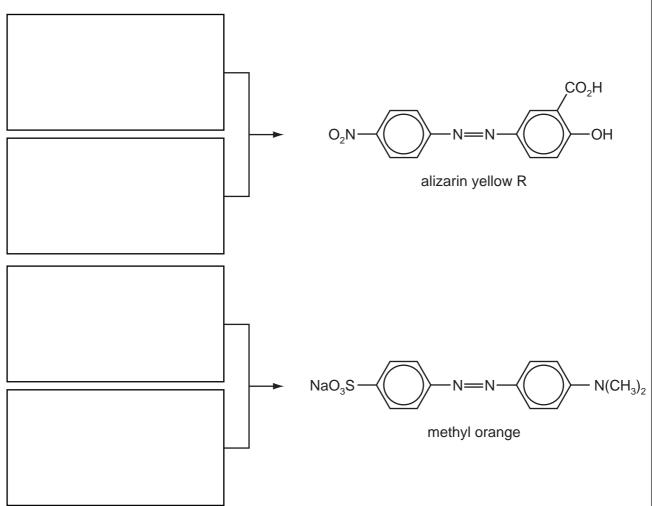
5	(a) (i)	Explain why ethylamine is basic.
	(ii)	Write an equation showing ethylamine acting as
		a base,
		a nucleophile.
	(iii)	Why is phenylamine less basic than ethylamine?
	Alk	caloids are naturally-occurring compounds that act as bases.
	(iv)	Suggest the structure of the product, ${\bf E}$, of the reaction between the alkaloid nicotine and an excess of HC l (aq).
	ni N	Cotine excess HC1(aq)
		E
	col	[6] enylamine, and substituted phenylamines, are used to make cloth dyes and food ourants. e first step in this process is the production of a diazonium salt.
		NH_2 \longrightarrow $N \equiv N$
	(i)	State the reagents and conditions necessary for this reaction.

The diazonium salt is then reacted with a phenol or an aryl amine in alkaline solution.

For Examiner's Use

$$\begin{array}{c|c} OH \\ \hline \\ + NaOH(aq) \\ \hline \\ + NaOH(aq) \\ \hline \\ + NaOH(aq) \\ \hline \end{array}$$

(ii) Suggest the starting materials needed to synthesise the following dyes. Draw their structures in the boxes provided.



(iii) Suggest what effect the NaO₃S – group in methyl orange has on its properties. This group has no effect on the colour of the compound.

[7]

[Total: 13]

Section B

For Examiner's Use

Answer all the questions in the spaces provided.

The proteins in the human body are complex polymers made up of around 20 different amino 6 acids. Alanine is a typical amino acid.

		alanine
(a)		cine, H ₂ NCH ₂ CO ₂ H, is the simplest amino acid and differs from each of the other mino acids in a significant way. What is this difference?
		[1]
(b)		tein molecules coil and fold, producing molecules with complex three-dimensional pes. This is referred to as the secondary and tertiary structures of a protein.
	(i)	State one form of secondary structure and give the type of bonding responsible.
		structure
		bonding
	(ii)	Give two examples of bonding causing the tertiary structure, and give the amino acid responsible in each case.
		bonding amino acid
		bonding amino acid
(c)	glyd	ggest why globular proteins, such as enzymes, contain relatively small amounts of sine and alanine when compared to the amounts of some other amino acids. You may h to refer to their structures given above.
		[1]

(i)	The two str									
the of t	orotein synthoribosome in hree bases of codes are s	order to	o assemb or one ar	ole the a	amino ac	ids for t	the new p	orotein c	hain. Each	n group
	UUU	phe	UCU	ser	UAU	tyr	UGU	cys		
	UUC UUA	phe leu	UCC UCA	ser ser	UAC UAA	tyr stop	UGC UGA	cys stop		
	UUG	leu	UCG	ser	UAG	stop	UGG	trp		
	CUU	leu	CCU	pro	CAU	his	CGU	arg		
	CUC	leu	CCC	pro	CAC	his	CGC	arg		
	CUA CUG	leu leu	CCA CCG	pro pro	CAA CAG	gln gln	CGA CGG	arg arg		
	AUU	ile	ACU	thr	AAU	asn	AGU	ser		
	AUC	ile	ACC	thr	AAC	asn	AGC	ser		
	AUA AUG	ile met/ start	ACA ACG	thr thr	AAA AAG	lys lys	AGA AGG	arg arg		
	GUU	val	GCU	ala	GAU	asp	GGU	gly		
	GUC	val	GCC	ala	GAC	asp	GGC	gly		
	GUA GUG	val val	GCA GCG	ala ala	GAA GAG	glu glu	GGA GGG	gly gly		
(ii)	The coding 'stop' code series of ba	s show ises pro	n in the	table.	What an	nino ac	id seque			
		-}	100000	JAGUL	,UCGCA	0000/	-∖- 1-			
(iii)	What would					-			ion that ch	nanged

[Turn over © UCLES 2012 9701/43/O/N/12

7 Although the chemical reactions of compounds remain important pointers to their functional groups, instrumental techniques such as mass spectrometry and NMR spectroscopy are increasingly used to determine molecular structures.

For Examiner's Use

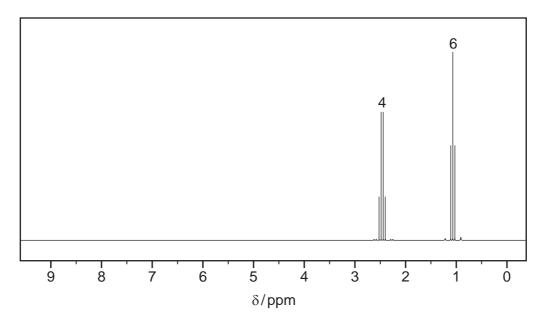
[5]

(a) Compound J was analysed using these two techniques with the following results.

The mass spectrum showed that

- the M peak was at m/e 86,
- the ratio of heights of the M and M+1 peaks was 23.5:1.3.

The NMR spectrum is shown below.



(i) Use the data to determine the number of carbon and hydrogen atoms present in **J**, showing your working.

Use the information given above and your answer to (i) to identify the other element
present in J .

(iii) Determine the structure of **J**, explaining how you reach your conclusion.

structure of J

explanation	 	 	 	
•				
• • • • • • • • • • • • • • • • • • • •	 	 	 	

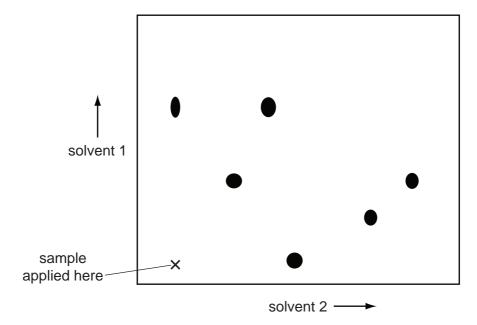
(b) Chromatography is another important analytical technique used in chemistry.

For Examiner's Use

(i) Paper, thin-layer and gas-liquid chromatography rely on different physical methods to separate the components in a mixture. Complete the table indicating the appropriate method on which the technique is based.

technique	physical method
paper chromatography	
thin-layer chromatography	
gas-liquid chromatography	

In paper chromatography, better separation may be achieved by running the chromatogram in one solvent, then turning the paper at right angles and running it in a second solvent. The chromatogram below was produced in this way.



(ii)	How many spots	were visible before	solvent 2 was used?
------	----------------	---------------------	---------------------

.....

(iii) Ring the spot that did **not** move in solvent 2.

(iv) How many spots travelled further in solvent 2 than they did in solvent 1?

.....

[5]

[Total: 10]

8 The physical properties of polymers depend on the average relative molecular mass of the polymer chains and on the functional groups present in the monomers.

For Examiner's Use

The presence of side-chains in addition polymers can increase the spacing between polymer chains in the bulk substance and hence reduce the overall density.

In condensation polymers it is the *nature* of the side-chain that is often more important since this can lead to cross-linking of the polymer chains forming a three-dimensional structure.

(a) For each of the following polymers, give the structure of the monomer(s) and state the *type of reaction* used to produce the polymer.

polymer **A**
$$\begin{pmatrix} H & H & O & O \\ | & | & | & | \\ -N - (CH_2)_6 - N - C - (CH_2)_4 - C - \\ \end{pmatrix}_n$$

monomer(s)

type of reaction

polymer
$$\mathbf{B}$$
 $\begin{array}{c|c} H & H \\ C & H \\ C & H \\ CH_3 & CH_3 \end{array}$

monomer(s)

type of reaction

polymer **C**
$$H$$
 O H O

monomer(s)

type of reaction

[5]

(b)	Look at the structures of the three polymers and answer the following questions.		
	(i)	Suggest why the density of B is lower than that of A .	Use
	(ii)	Which polymer will have the weakest forces between chains, and what is the nature of these forces?	
		[2]	
		[Total: 7]	

18

BLANK PAGE

19

BLANK PAGE

20

BLANK PAGE

Permission to reproduce items where third-party owned material protected by copyright is included has been sought and cleared where possible. Every reasonable effort has been made by the publisher (UCLES) to trace copyright holders, but if any items requiring clearance have unwittingly been included the publisher will be pleased to make amends at the earliest possible opportunity.

University of Cambridge International Examinations is part of the Cambridge Assessment Group. Cambridge Assessment is the brand name of University of Cambridge Local Examinations Syndicate (UCLES), which is itself a department of the University of Cambridge.