<u>Topic 12 – Transition Metals</u> <u>Revision Notes</u>

1) Introduction

- Transition metals have 4 characteristic properties: they form complexes, they form coloured compounds, they have more than one oxidation state and they act as catalysts
- The first two properties are linked as are the last two
- To be a transition metal and display these properties, there must be at least one ion that has an incomplete set of d electrons. This definition rules out Sc (whose only ion, Sc³⁺, is 3d⁰) and Zn (whose only ion, Zn²⁺, is 3d¹⁰). Sc and Zn are d-block elements but not transition metals
- Transition elements form ions by losing their 4s electrons first. Cu is [Ar] $4s^1$ $3d^{10}$ and Cu^{2+} is [Ar] $3d^9$

2) <u>Complexes</u>

a) Definitions

- A complex consists of a central metal ion bonded to one or more ligands e.g. [Fe(H₂O)₆]²⁺ consists of Fe²⁺ bonded to 6 water molecules and [CuCl₄]²⁻ consists of Cu²⁺ bonded to 4 chloride ions, Cl⁻
- Ligands donate lone pairs of electrons to form co-ordinate bonds with the metal ion. The metal ion accepts an electron pair from the ligand

b) Shapes

- Water and ammonia are small ligands. Six of these ligands can bond to a metal ion, giving a complex that is **octahedral** in shape with a bond angle of 90°
- With larger ligands, such as chloride, only four ligands can fit round the metal ion, giving a complex that is **tetrahedral** in shape with a bond angle of 109.5°
- Ag⁺ commonly forms linear complexes by bonding to two ligands e.g [Ag(NH₃)₂]⁺, which is found in Tollens' reagent

• Cis-platin (below) is a **square planar** platinum complex. It is an anti-cancer drug which works by binding to DNA and preventing it from replicating. Unfortunately, it attacks both cancer cells and healthy cells



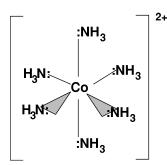
c) Co-ordination number

- The co-ordination number of a complex is the number of lone pairs bonded to the central ion (not the number of ligands)
- Unidentate ligands have one atom that can donate a lone pair e.g. H₂O, NH₃, Cl⁻, SCN⁻, CN⁻

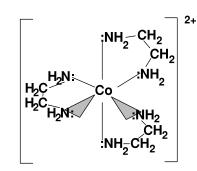
 Bidentate ligands have two atoms that can donate a lone pair e.g. 1,2diaminoethane, H₂NCH₂CH₂NH₂, which bonds through the lone pairs on the nitrogen atoms and ethanedioate, C₂O₄²⁻, which bonds through lone pairs on the O⁻'s



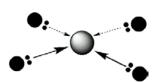
 Multidentate ligands have more than two atoms that can donate a lone pair e.g. porphyrin is tetradentate and EDTA⁴⁻ is hexadentate



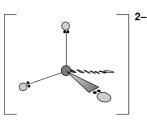
[Co(NH₃)₆]²⁺ Co-ordination number 6 Octahedral shape



[Co(H₂NCH₂CH₂NH₂)₃]²⁺ co-ordination number 6 (not 3) octahedral shape



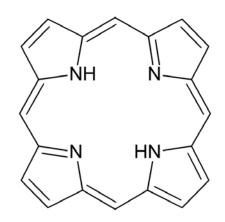
[Pt(NH₃)₂Cl₂] Co-ordination number 4 Square planar shape



[CoCl₄]²⁻ co-ordination number 4 tetrahedral shape

d) Co-ordination number

• Porphyrin is a planar tetradentate ligand

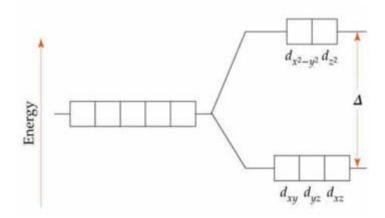


Source: http://en.wikipedia.org/wiki/Porphyrin

- When the N atoms in porphyrin forms four co-ordinate bonds with Fe²⁺, the resulting complex is called haem
- The iron achieves a co-ordination number of 6 by bonding to the protein globin and to either an oxygen or water molecule. If the sixth bond is to oxygen, the complex produced is oxyhaemoglobin. If the sixth bond is to water the complex is deoxyhaemoglobin.
- The oxygen bonds only weakly to the Fe²⁺. Carbon monoxide forms a much stronger bond with Fe²⁺ and is therefore poisonous because it reduces the oxygen carrying capacity of the blood

3) <u>Colour</u>

- To be coloured a transition metal ion must have a partially filled d-sub level i.e. between 1 and 9 d electrons.
- Ions with an empty d-sub level (3d⁰) or a full d-sub level (3d¹⁰) will not be coloured.
- In a gaseous ion, such as Ti³⁺(g), all 5 d orbitals have the same energy.
- When surrounded by ligands (e.g. [Ti(H₂O)₆]³⁺), the d orbitals split into 2 sets (one of higher energy and one of lower energy)



- Electrons can be promoted from the lower energy set to the higher energy set by absorbing visible light (yellow-green is absorbed in the case of [Ti(H₂O)₆]³⁺)
- Coloured light is transmitted (violet in the case of [Ti(H₂O)₆]³⁺)
- The colour of light absorbed depends on the energy gap between the two sets of orbitals
- The energy gap depends on the oxidation state of the metal, the co-ordination number and the identity of the ligand. Changing any of these can change the colour of the complex
- The relationship between the energy gap, ΔE , and the frequency of the visible light, v, is given by $\Delta E = hv$, where h is Planck's constant

4) <u>Visible light spectrometry/colorimetry</u>

- Visible light spectrometry is a technique for measuring how much radiation is absorbed by a coloured solution across a range of frequencies
- A colorimeter is a simplified machine that measures absorption at a particular frequency (rather than across a spectrum)

- Colorimetry can be used to determine the concentration of a transition metal ion solution because the amount of radiation absorbed is proportional to the concentration of the solution being tested
- As some transition metal solutions are pale in colour, a suitable ligand may be added to intensify the colour e.g. thiocyanate ions, SCN⁻, can be added to Fe³⁺(aq)

$$\label{eq:constraint} \begin{split} [Fe(H_2O)_6]^{3+} + SCN^- &\rightarrow [Fe(H_2O)_5SCN]^{2+} + H_2O \\ \text{Pale violet} & \text{intense blood-red} \end{split}$$

- A calibration graph is plotted of the absorption by solutions of known concentration
- If the absorption of a solution of unknown concentration is measured, its concentration can be read off the graph

5) <u>Redox titrations</u>

- As with acid-base reactions in Module 1, redox reactions can be used to determine unknown concentrations etc.
- The method involves three steps:
 - Step 1Calculate moles using concentration x volume/1000
 - **Step 2** Use the redox equation to calculate moles of other chemical
 - **Step 3** Use moles from step 2 to calculate unknown concentration etc

Example – A student takes 25.0 cm³ of aqueous hydrogen peroxide, H_2O_2 , and places this in a conical flask and then adds sulphuric acid to acidify the hydrogen peroxide.

The student titrates this sample of acidified hydrogen peroxide against a solution containing 0.0200 mol dm⁻³ MnO₄⁻(aq) ions. For complete reaction with the acidified hydrogen peroxide, the student used 17.5 cm³ of this solution containing MnO₄⁻(aq) ions.

Calculate the concentration, in mol dm⁻³, of the aqueous hydrogen peroxide. 2 mol MnO_4^- reacts with 5 mol H_2O_2 .

Step 1 moles MnO ₄ ⁻	= conc x vol/1000
	= 0.02 x 17.5/1000
	$= 3.5 \times 10^{-4}$
Step 2 moles H ₂ O ₂	$= 3.5 \times 10^{-4} \times 5/2$
	= 8.75 x 10 ⁻⁴
Step 3 conc H ₂ O ₂	= moles/volume
	$= 8.75 \times 10^{-4}/25 \times 10^{-3}$
	= 0.035 mol dm ⁻³

Source: OCR paper January 2004

a) Iron(II)/manganate(VII) titrations

- MnO_4^- oxidises Fe^{2+} to Fe^{3+} and is reduced to Mn^{2+}
- End-point is colourless to pink
- Excess H⁺ is needed to ensure that all the MnO₄ is converted to Mn²⁺

- The H^+ is provided by dilute H_2SO_4 which is a strong acid that will not interfere with the desired redox reaction
- Weak acids, such as ethanoic, cannot be used as they do not provide enough H⁺
- HCI would be oxidised by MnO4⁻
- HNO₃ and concentrated H₂SO₄ are oxidising agents themselves

6) <u>Heterogeneous catalysts</u>

- A heterogeneous catalyst is in a different phase (physical state) from the reactants. It is usually a solid catalysing a reaction between gases e.g. Fe in Haber process
- The mechanism for heterogeneous catalysis involves three steps:
 - o Adsorption of the reactants at active sites on the surface of the catalyst
 - Bonds in the reactants are weakened (allowing reaction to takes place)
 - o Desorption of products from the surface of the catalyst
- Bonding to the surface of the catalyst must be strong enough to weaken bonds and allow reaction to take place but weak enough to allow desorption after the reaction
- The catalysts with the right amount of adsorption are in the centre of the d-block i.e. Ni, Pt, Pd and Rh
- Tungsten, W, on the left of the d-block adsorbs too strongly which means that products will not be desorbed and active sites will be blocked
- Silver, Ag, on the right adsorbs too weakly so reactants are not held for long enough for bonds reaction to take place
- Variability of oxidation state is important in catalysis

a) Contact process

• V₂O₅ is the catalyst in the Contact Process which is one of the stages in the manufacture of sulphuric acid

2SO₂ + O₂ 2SO₃ Overall equation

- Vanadium can act as a catalyst because it has variable oxidation states. The two steps in the above reaction are:
- ٠

$$SO_2 + V_2O_5 \rightarrow SO_3 + V_2O_4$$
 Step 1
 $2V_2O_4 + O_2 \rightarrow 2V_2O_5$ Step 2

 In the first step, V goes from +5 to +4 and in the second step it goes from +4 back to +5

b) Haber process

• The Haber process for making ammonia is catalysed by iron, Fe

- The iron catalyst can become poisoned by sulphur impurities and this will reduce its efficiency. This lowering of the reaction rate has cost implications
- Poisons are strongly adsorbed onto active sites and block them thus preventing reactants from being adsorbed. This reduces the surface area of the catalyst

c) Catalytic Converters

- Catalytic converters in cars contain Pt, Pd or Rh on a ceramic support shaped like a honeycomb
- This shape increases the surface area and the use of a ceramic support reduces the amount of catalyst needed (these metals are expensive)
- Catalytic converters reduce the emission of CO and NO by allowing them to react together to make harmless products.

$$2CO(g) + 2NO(g) \rightarrow 2CO_2(g) + N_2(g)$$

 Catalytic converters can be poisoned by lead (which is adsorbed and blocks active sites)

d) Manufacture of methanol

• Cr₂O₃ is used as a catalyst in the manufacture of methanol from carbon monoxide and hydrogen

$$CO(g) + 2H_2(g) \rightarrow CH_3OH(I)$$

7) <u>Homogeneous catalysts</u>

- A homogeneous catalyst is in the same phase as the reactants. It is usually a liquid or solution catalysing a reaction between liquids or solutions e.g. concentrated H₂SO₄ in esterification
- With a homogeneous catalyst, the reaction proceeds through an intermediate species. As with heterogeneous catalysis, variability in oxidation state is involved

a) Iodide and peroxodisulphate(VI)

• The uncatalysed reaction is slow because the two negative ions repel each other

$$2I^{-} + S_2O_8^{2-} \rightarrow I_2 + 2SO_4^{2-}$$

• The reaction is catalysed by Fe²⁺ and proceeds in two steps involving a change in oxidation state of the catalyst. In this case, the intermediate species produced is Fe³⁺

$$\begin{array}{ccc} 2Fe^{2+}+S_2O_8{}^{2-}&\rightarrow 2Fe^{3+}+2SO_4{}^{2-}\\ 2Fe^{3+}+2I^-&\rightarrow 2Fe^{2+}+I_2 \end{array}$$

b) Autocatalysis by Mn²⁺ in redox titrations

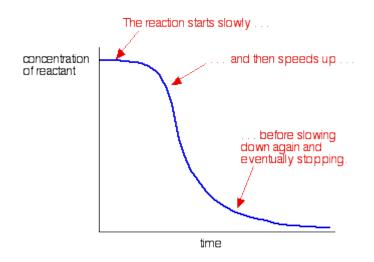
- Mn²⁺ can act as a catalyst in the redox titration between MnO₄⁻ and C₂O₄²⁻. Mn²⁺ is a product of the reaction, hence the reaction is self-catalysing
- As before, the uncatalysed reaction is slow because the two negative ions repel each other

 $2MnO_4^- + 16H^+ + 5C_2O_4^{2-} \rightarrow 2Mn^{2+} + 10CO_2 + 8H_2O$

• In this case, the intermediate species produced is Mn³⁺

```
\begin{array}{l} 4Mn^{2+} + MnO_4{}^{-} + 8H^+ \rightarrow 5Mn^{3+} + 4H_2O \\ 2Mn^{3+} + C_2O_4{}^{2-} \rightarrow 2Mn^{2+} + 2CO_2 \end{array}
```

 The reaction is slow until some Mn²⁺ has been produced which acts as a catalyst and speeds up the reaction. The reaction eventually slows down again as MnO₄⁻ is used up



Source: http://www.chemguide.co.uk/physical/catalysis/introduction.html

- This reaction can be monitored using a colorimeter because the MnO₄⁻ is purple and the products are colourless
- The colorimeter allows rapid determination of concentration and does not interfere with the reaction