

Please write clearly in	ı block capitals.		
Centre number		Candidate number	
Surname			
Forename(s)			
Candidate signature			

AS BIOLOGY

Paper 1

Thursday 25 May 2017

Afternoon

Time allowed: 1 hour 30 minutes

Materials

For this paper you must have:

- a ruler with millimetre measurements
- a scientific calculator, which you are expected to use where appropriate.

Instructions

- Use black ink or black ball-point pen.
- Fill in the boxes at the top of this page.
- Answer all questions.
- You must answer the questions in the spaces provided. Do not write outside the box around each page or on blank pages.
- All working must be shown.
- Do all rough work in this book. Cross through any work you do not want to be marked.

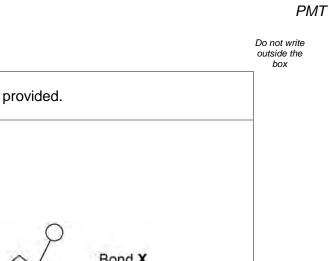
Information

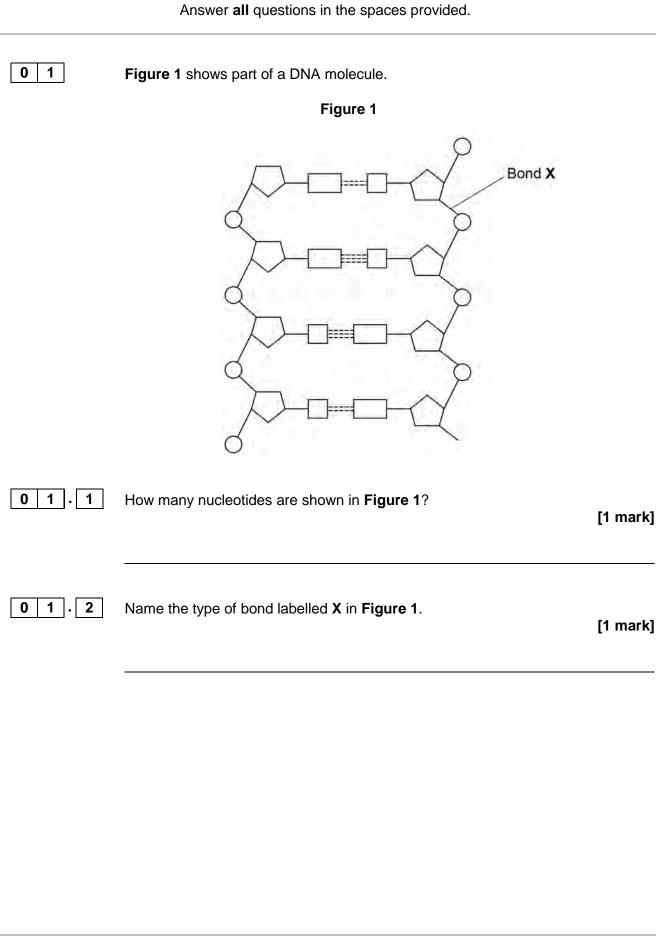
- The marks for questions are shown in brackets.
- The maximum mark for this paper is 75.

For Examiner's Use		
Question	Mark	
1		
2		
3		
4		
5		
6		
7		
8		
9		
10		
TOTAL		











Do not write outside the box

0 1.3	The enzymes DNA helicase and DNA polymerase are involved in DNA replication.	
	Describe the function of each of these enzymes. [2 marks]	
	DNA helicase	
	DNA polymerase	
0 1.4	Adenosine triphosphate (ATP) is a nucleotide derivative.	
	Contrast the structures of ATP and a nucleotide found in DNA to give two differences.	
	Contrast the structures of ATP and a nucleotide found in DNA to give two differences. [2 marks]	
	differences.	
	differences. [2 marks]	
	differences. [2 marks] 1	



0 2	A student investigated the effect of three types of disinfectant on the growth of <i>Lactobacillus</i> bacteria.
	During the investigation, the student:
	 boiled the agar before pouring the agar plates transferred 0.5 cm³ of a diluted liquid culture of <i>Lactobacillus</i> onto each agar plate left some agar plates as controls added to other agar plates different concentrations of the disinfectants as shown in Table 1 on page 5.
	After 2 days, she counted the number of colonies of bacteria on each agar plate.
02.1	Explain the purpose of: [2 marks]
	boiling the agar
	transferring the same volume of liquid culture onto each agar plate.



The three disinfectants used by the student were Lysol, propan-2-ol and ammonia.

 Table 1 shows the student's results.

Concentration of disinfectant /	Number of colonies of bacteria			
arbitrary units	Lysol	Propan-2-ol	Ammonia	
0	300	300	300	
5	0	290	300	
10	0	195	295	
15	0	0	275	
20	0	0	240	

Table 1

0 2 . 2

The liquid culture the student transferred was diluted by 1 in 10 000 (10^{-4}) .

Use information in this question to calculate how many bacteria were present in 1 cm^3 of undiluted liquid culture.

[2 marks]

Answer =

Question 2 continues on the next page



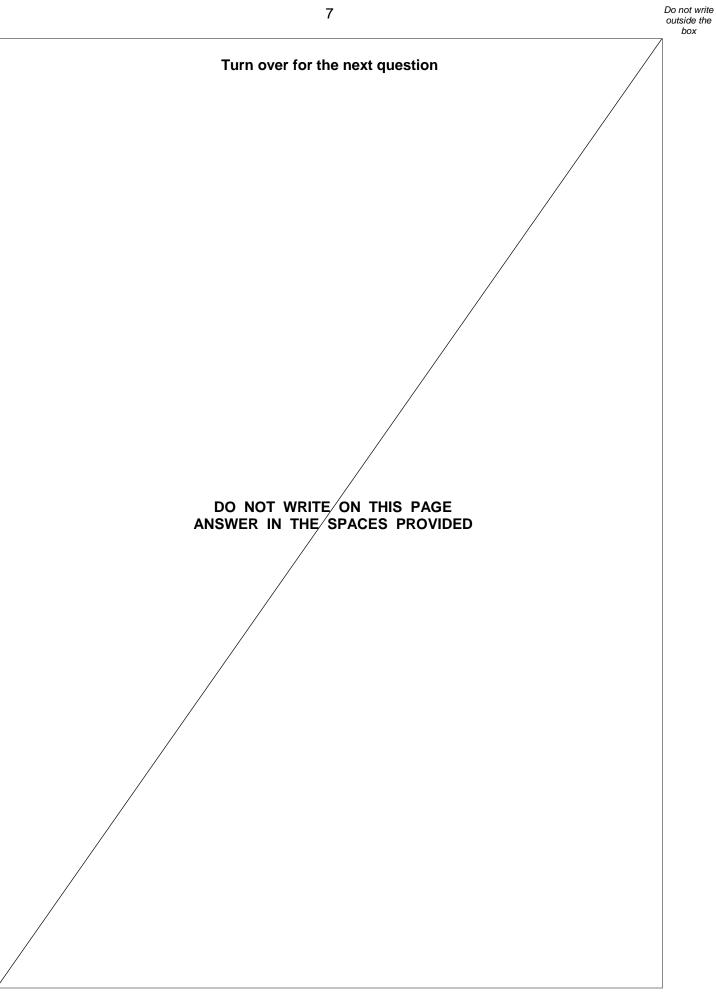
0 2 . 3

The student concluded that the minimum concentration of propan-2-ol needed to stop the growth of *Lactobacillus* was 15 units. This conclusion is incorrect.

Describe how you could obtain a more accurate estimate of the minimum concentration of propan-2-ol needed to stop the growth of this species of bacterium.

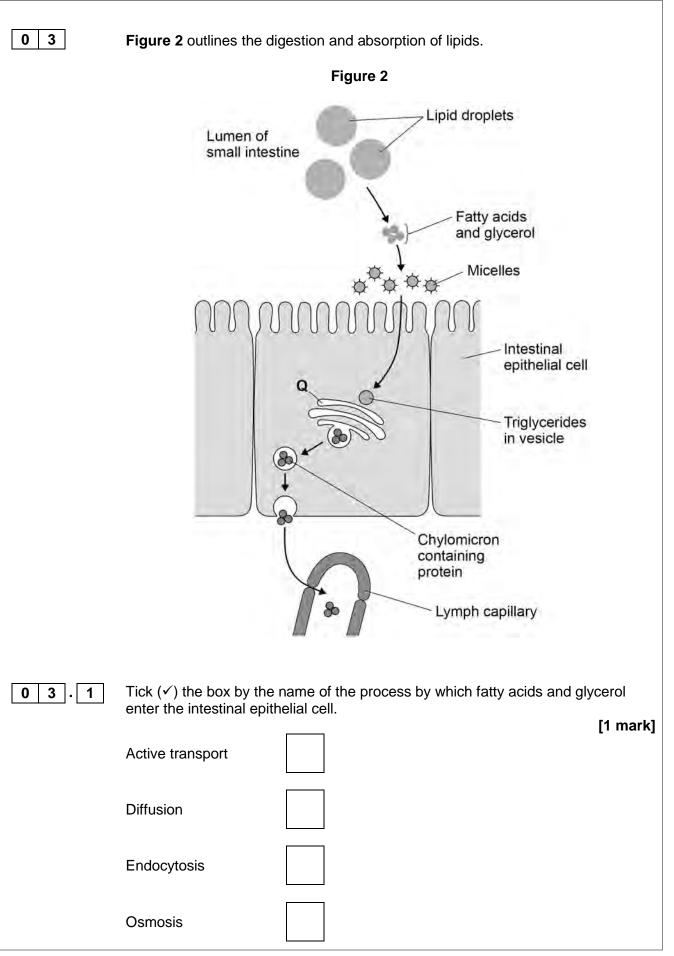
[2 marks]







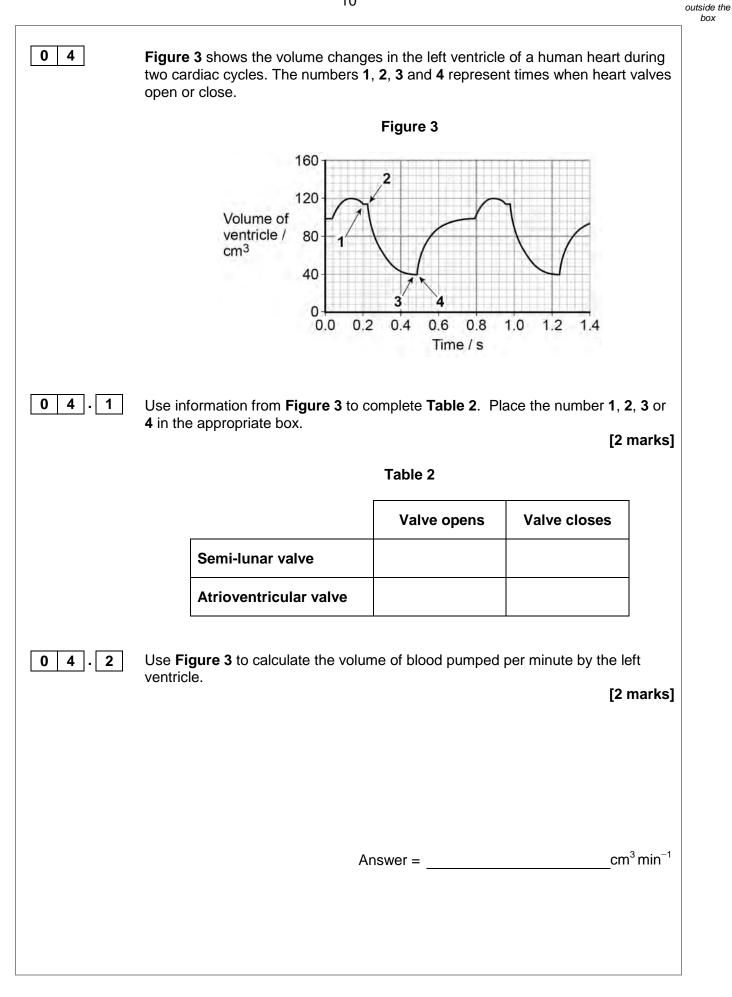
Do not write outside the box





03.2	Explain the advantages of lipid droplet and micelle formation. [3 marks]
	[Extra space]
03.3	Name structure Q in Figure 2 and suggest how it is involved in the absorption of lipids.
	[4 marks]
	Name
	Name
	Name How it is involved



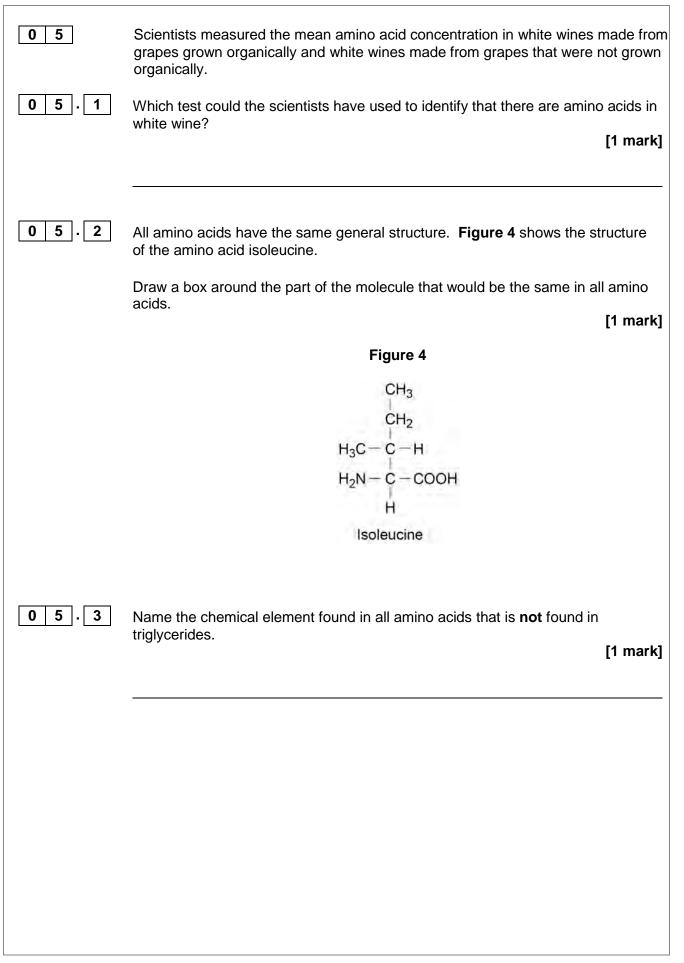




04.3	Explain the role of the heart in the formation of tissue fluid. [2 marks]
04.4	Lymphoedema is a swelling in the legs which may be caused by a blockage in the lymphatic system.
	Suggest how a blockage in the lymphatic system could cause lymphoedema. [1 mark]
	Turn over for the next question



Turn over ►

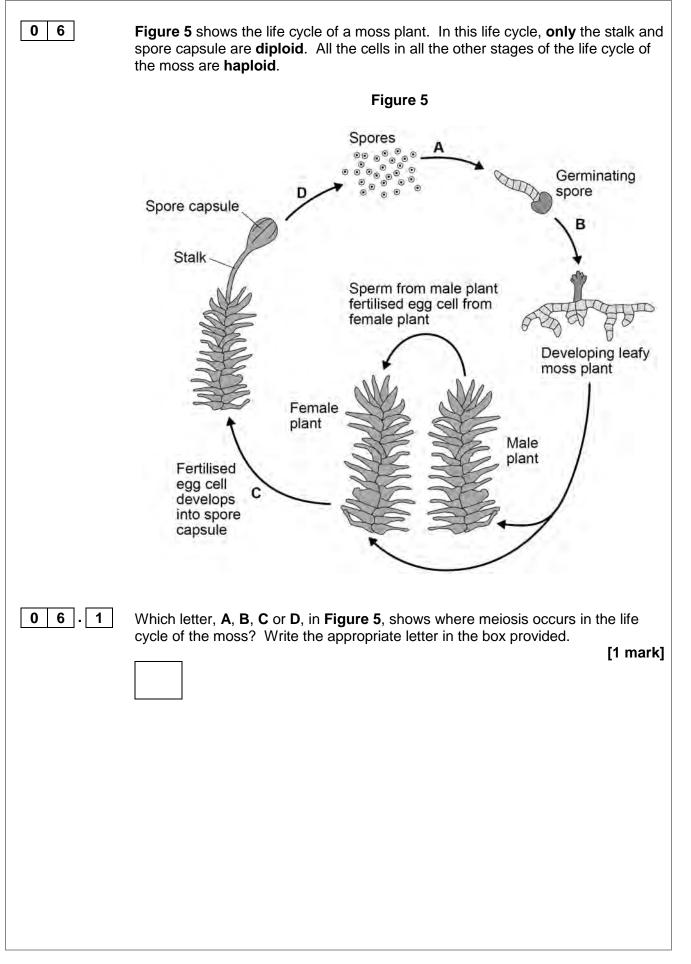




	13	Do not write outside the box
0 5.4	The scientists used a statistical test to determine whether there was a significant difference in the amino acid concentration in the two types of white wine. They obtained a value for P of 0.04.	
	Name the statistical test the scientists used and give a reason for your answer.	
	Was the difference significant? Give a reason for your answer. [3 marks]	
	Name of statistical test	
	Reason for choice	
	Explanation of test result	
		6
	Turn over for the next question	



Turn over ►





0 6 2	Explain how the chromosome number is halved during meiosis.	[2 marks]
	Figure 6 shows a cell from the moss plant.	
	The cell is in the second meiotic division.	
	Figure 6	
0 6 . 3	What is the haploid number of chromosomes for this species of moss?	[1 mark]
	Question 6 continues on the next page	



box

[Extra space]

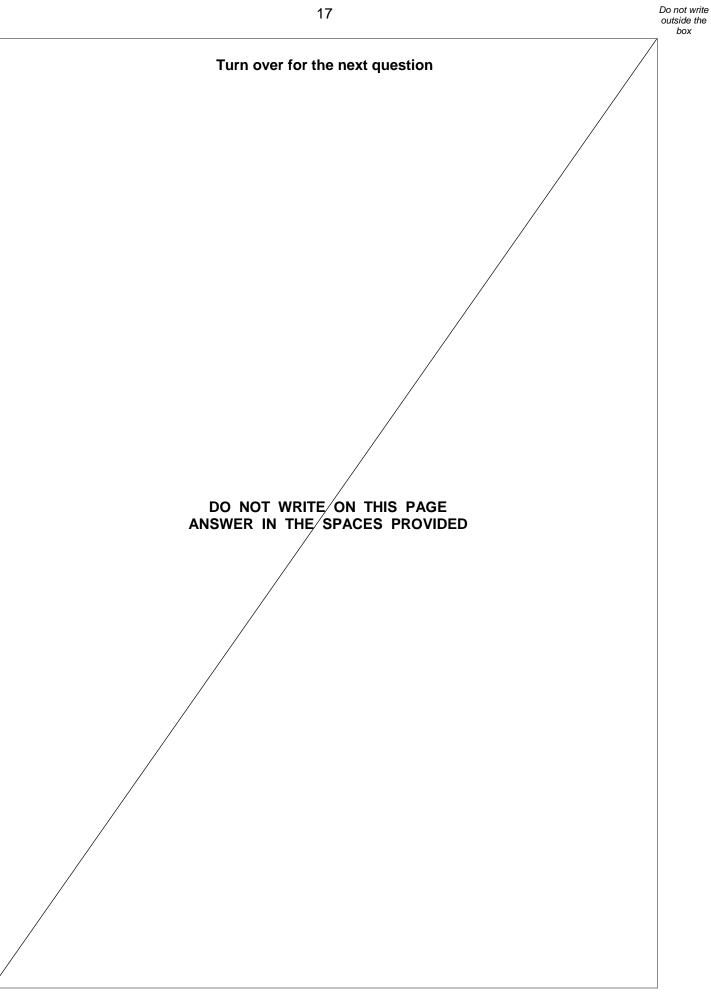
0 6 . 4

Crossing over greatly increases genetic diversity in this species of moss.

Describe the process of crossing over and explain how it increases genetic diversity.

[4 marks]







Do not write outside the box

0 7.1

Describe how you would use cell fractionation techniques to obtain a sample of chloroplasts from leaf tissue. Do **not** include in your answer information about any solutions.

[3 marks]

0 7.2

Table 3 shows features of a mitochondrion and a chloroplast. Complete **Table 3**with ticks where a feature is present.

[3 marks]

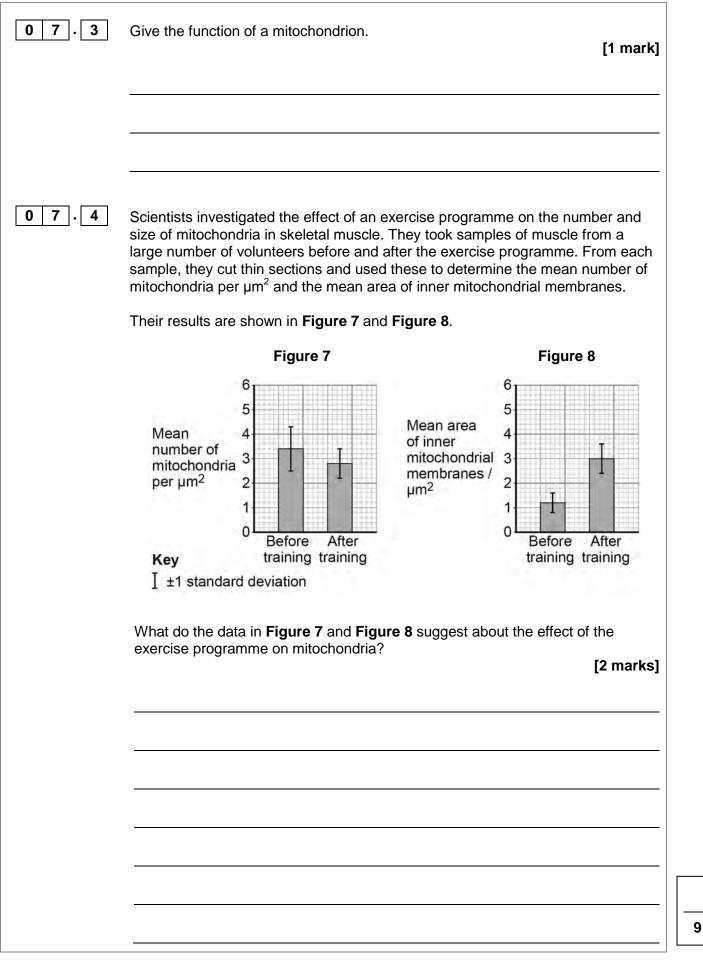
Table 3

Feature	Mitochondrion	Chloroplast
Double outer membrane		
Starch grains		
Diffusion of oxygen into the organelle		



Do not write

outside the box





		20			Do not wri outside th box
0 8.1	Give three properties	of water that are imp	portant in biology.	[3 marks]	
	1				
	2				
	3				
	A student investigated "chips" cut from a pota The student:	to. Each chip had th			
	 weighed each chip a placed each chip in solution at a differer left the chips in the s dried the surface of 	a separate test tube at concentration sucrose solution for 2	24 hours	cm ³ of sucrose	
	Table 4 shows the st	udent's results.			
		Table	9 4		
	Concentration of sucrose solution / mol dm ⁻³	Initial mass of chip / g	Final mass of chip / g	Ratio of final mass to initial mass of chips	
	0.0	2.79	3.82		

2.75

2.78

2.69

2.72

2.77

2.97

2.67

2.31

2.20

1.99

0.2

0.4

0.6

0.8

1.0



IB/M/Jun17/7401/1

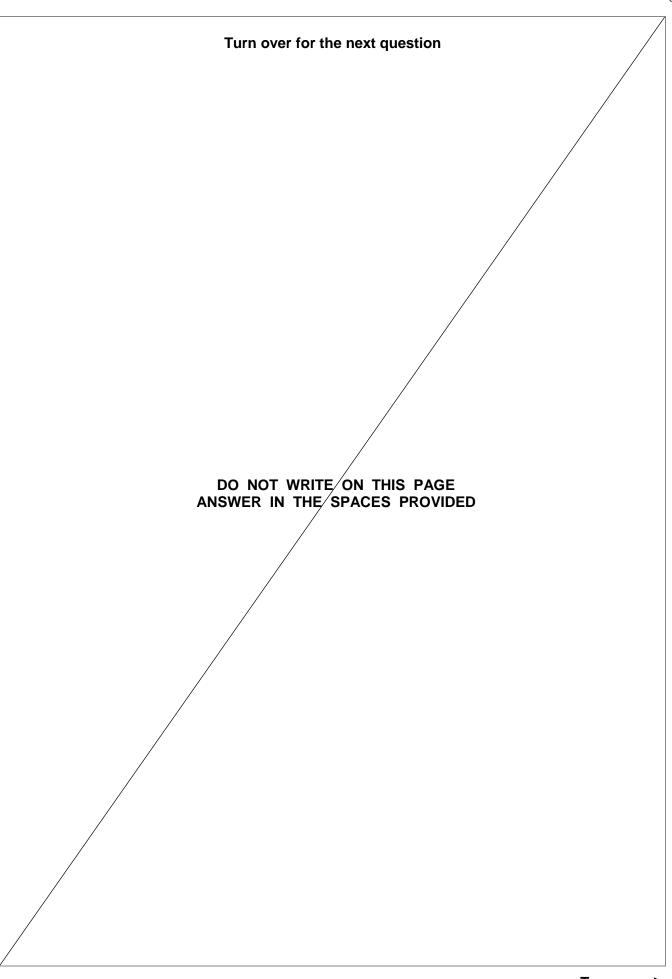
	Name of meth	od	
8.3	graph of your	ratio of final mass to initial mass of potato chips and plot processed data. Express the ratios in Table 4 as a singl .26:1 would be expressed as 5.26).	e number
			[3 marks]



ſ

0 8 4	Explain the result for the chip in 0.8 mol dm^{-3} sucrose solution.	[2 marks]	
			9







Do not write outside the box

9.1	Define each of the following	i terms.	[2 mark
	Species		
	Species richness		
	Scientists investigated the s Pacific Ocean close to the v		ght at various depths in t
	Figure 9 shows the scientis investigation came from sar		sh caught in this
		Figure 9	
	16		
	14-		
	12	••	•
	Species richness 8		•
	6	•• •• •	
	4	•	
	0		
	0 200	400 600 Depth/m	800 1000
9.2	What is the modal value of	species richness?	[1 ma



6

0

68% of all the fish caught in this investigation came from sample A.9.3 A student thought this showed that sample A had a greater index of diversity than any of the other samples. It is **not** possible to draw this conclusion from the given data. Give reasons why. [3 marks] Turn over for the next question



	26	Do not write outside the box
1 0	Read the following passage.	
	Azidothymidine (AZT) is a drug used to treat people infected with human immunodeficiency virus (HIV). It inhibits the enzyme that synthesises DNA from HIV RNA. This does not destroy HIV in the body but stops or slows the development of AIDS.	
	In the past, some people who took AZT on its own eventually developed AIDS. Some of the HIV in their bodies had become resistant to AZT. To prevent this from happening, people infected with HIV are now treated with highly active antiretroviral therapy (HAART). This involves taking AZT with other anti-HIV drugs at the same time.	5
	AZT is taken in low doses. This is because people who took high doses over long periods of time suffered muscle wastage. It was found that high doses of AZT inhibit replication of mitochondria.)
	Use information from the passage and your own knowledge to answer the questions.	
10.1	Suggest and explain why AZT does not destroy HIV in the body but stops or slows the development of AIDS (lines 3–4).	
	[4 marks]
		_
		_
		_
		_
		-
		-
		-
		-
		-
	[Extra space]	-
		-
		_



Do not write outside the box

1 0 . 2	Suggest and explain two advantages of using HAART (lines 7–9).	[4 marks]
	Advantage 1	
	Advantage 2	
	Question 10 continues on the next page	



28

	28	Do not write outside the box
10.3	Suggest why high doses of AZT lead to muscle wastage (lines 10–11). [2 marks]	
		10
	END OF QUESTIONS	
Copyright Information		
separate booklet rather than	from the November 2015 examination series, acknowledgements of third party copyright material will be published in a including them on the examination paper or support materials. This booklet is published after each examination series and is from www.aqa.org.uk after the live examination series.	
	copyright material has been applied for. In some cases, efforts to contact copyright-holders may have been unsuccessful and any omissions of acknowledgements. If you have any queries please contact the Copyright Team, AQA, Stag Hill House,	

Copyright $\textcircled{\sc opt}$ 2017 AQA and its licensors. All rights reserved.

