

## Gateway Science Physics A

J249/02 Physics A P5-P8 and P9 (Foundation Tier)

**Question Set 25** 

A crowd makes a Mexican wave.

A Mexican wave **starts** with people lifting and lowering their arms.

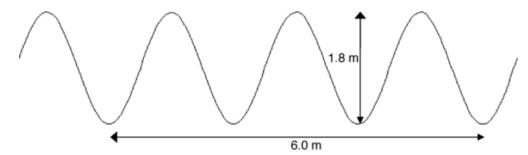


The Mexican wave **continues** by people, next to them, lifting and lowering their arms.

Why is a Mexican wave an example of a transverse wave? The people (particles) move perpendicular to the wave's direction of travel.

(b) In the classroom a teacher demonstrates waves using a rope.

Look at the diagram of the wave



(i) The frequency of the wave is 2 Hz.

What does this statement mean?

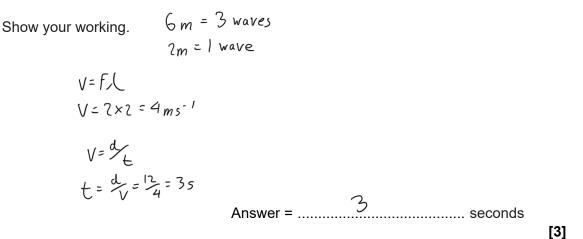
Two Full waves pass a given point every second.

[2]

[1]

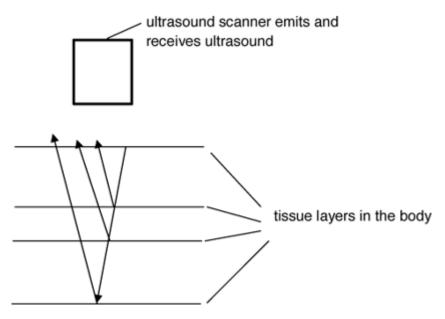
25 (a)

(ii) How many seconds will it take for this wave to travel 12 m?



(C)

Ultrasound scans are used to produce images of tissues inside the body.



Ultrasound waves are emitted.

The waves reflect from layers of tissue inside the body.

Explain how the reflections are used to produce an image of the tissues. [3] A computer measures the time taken for the reflections to reach the ultrasound probe and calculates the distance the probe is from each tissue layer. The intensities of reflected ultrasound and the time taken for it to travel back provide information necessary to produce an image. (d) Ultrasound and X-rays are used to scan patients in hospitals.

Wave	Medical use	Example of a benefit	Risk
X-rays	Shows up hard tissues inside the body.	Takes images of broken bones.	Damages living cells by causing:
Ultrasound	JNOWS a	Provides a	None
	live feed of	live video Feed	
	soft tissue	.o.F. a. Foetus	
	inside the body.		

Complete the table to show a medical use, benefits and risk of using these waves to scan patients.

## **Total Marks for Question Set 25: 12**

[3]



## **Copyright Information**

OCR is committed to seeking permission to reproduce all third-party content that it uses in its assessment materials. OCR has attempted to identify and contact all copyright holders whose work is used in this paper. To avoid the issue of disclosure of answer-related information to candidates, all copyright acknowledgements are reproduced in the OCR Copyright Acknowledgements Booklet. This is produced for each series of examinations and is freely available to download from our public website (www.ocr.org.uk) after the live examination series.

If OCR has unwittingly failed to correctly acknowledge or clear any third-party content in this assessment material, OCR will be happy to correct its mistake at the earliest possible opportunity.

For queries or further information please contact The OCR Copyright Team, The Triangle Building, Shaftesbury Road, Cambridge CB2 8EA.

OCR is part of the Cambridge Assessment Group; Cambridge Assessment is the brand name of University of Cambridge Local Examinations Syndicate (UCLES), which is itself a department of the University of Cambridge