
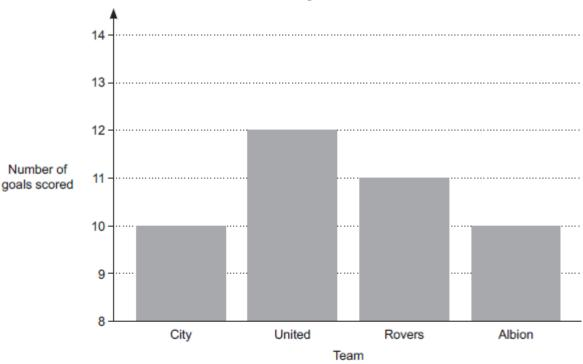


## GCSE (9-1) Mathematics J560/02 Paper 2 (Foundation Tier)

**Question Set 6** 

1.	(a)	(i)	Write 350 centimetres in metres.	
			(a)(i)	m [1]
		(ii)	Write 1.52 litres in millilitres.	
			(ii)	ml [1]
	(b)	Wo	ork out.	
		5.7	7 cm + 30 mm.	
		Giv	ve your answer in centimetres.	
			(b)	cm [2]
2.	(a)	Cor	emplete each statement by writing the missing v	value in the box.
		(i)	$\frac{1}{3} = \frac{2}{\square}$	[1]
		(ii)	$1\frac{1}{7} = \frac{\square}{7}$	[1]
	(b)	Wo	ork out.	
		(i)	0.8 ÷ 2	
			(b)(i)	[1]
		(ii)	1.7×2	
			(ii)	[1]





(a)	) B	la	ke	sa	ys
-----	-----	----	----	----	----

Is Blake correct?

adia's bar chart s	shows that United	scored twice as man	v noale as City

Give a reason for your answer.
because

(b)	Give one way in which Nadia can improve her bar chart.					
	[1]					

## (c) Kareem says

Out of these four teams, United achieved the highest mean number of goals per game during November.

What assumption has Kareem made?	
	[4

			(a)		[1]
	(b)	Show that the answer to $2^6\!\times\!4^{-1}$ is a square	numb	er.	
					[3]
5.	Sim	plify.			
	(a)	$\frac{5b^6}{b^2}$			
		Б			
		. 4. 3	(a)		[1]
	(b)	$(x^4)^3$			
			<i>(</i> L)		
6.	The	eo invests £500 at a rate of 6% per year simple		est.	ניו
	(a)	Work out the interest he receives in one year.			
			(0)	£	101
	(b)	Work out the value of his investment after 5 y		L	[4]
	(5)	work out the value of his investment after 5 y	cars.		
			(b)	£	[2]

4.

(a) Write  $3 \times 3 \times 3 \times 3$  as a power of 3.

A bag only contains red, blue, yellow and white counters.
 A counter is taken at random from the bag.
 The table shows the probability it is red and the probability it is blue.

Colour	red	blue	yellow	white
Probability	0.24	0.34		

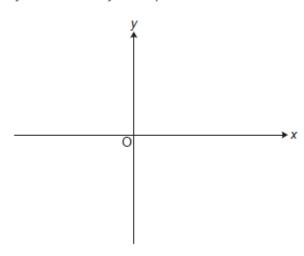
There are twice as many yellow counters as white counters in the bag.

Complete the table. [5]

(a) (i) Sketch the graph of x = 3.
 Show clearly the value of any intercepts.



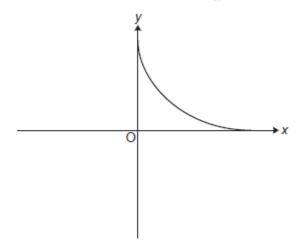
(ii) Sketch the graph of  $y = x^2 + 1$ . Show clearly the value of any intercepts.



[2]

[2]

**(b)** Toby has sketched the graph of  $y = \frac{1}{x}$  below.



Make two comments about the accuracy of his sketch.

1	
2	••••
•••	[2]

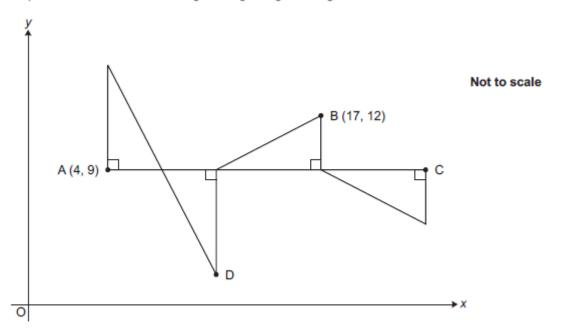
A clock chimes every 20 minutes.

A light flashes every 8 minutes.

The clock chimes and the light flashes together at 08:00.

How many times between 08:01 and 12:30 will the clock chime and the light flash together? Show your working.

10. A pattern is made from four congruent right-angled triangles.



The line AC is parallel to the x-axis.

The point A has coordinates (4, 9) and the point B has coordinates (17, 12).

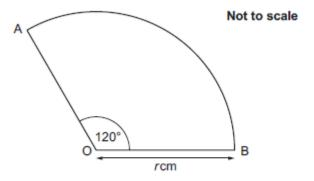
Work out the coordinates of point C and point D.

С	(	•••••	,	)
D	(		,	) [5]

11.	Solve the simultaneous equations.
	2x + 3y = 10 $3x + 5y = 17$

<b>x</b> =	
<b>y</b> =	 [4]

12. AOB is a sector of a circle, centre O.



The area of the sector is 8 cm<sup>2</sup>.

Work out the exact value of the radius, rcm.

r	=		cm	[4]
---	---	--	----	-----

**Total Marks for Question Set 6: 50** 



OCR is committed to seeking permission to reproduce all third-party content that it uses in its assessment materials. OCR has attempted to identify and contact all copyright holders whose work is used in this paper. To avoid the issue of disclosure of answer-related information to candidates, all copyright acknowledgements are reproduced in the OCR Copyright Acknowledgements Booklet. This is produced for each series of examinations and is freely available to download from our public website (www.ocr.org.uk) after the live examination series.

If OCR has unwittingly failed to correctly acknowledge or clear any third-party content in this assessment material, OCR will be happy to correct its mistake at the earliest possible

For queries or further information please contact The OCR Copyright Team, The Triangle Building, Shaftesbury Road, Cambridge CB2 8EA.

OCR is part of the Cambridge Assessment Group; Cambridge Assessment is the brand name of University of Cambridge Local Examinations Syndicate (UCLES), which is itself a department of the University of Cambridge