

## GCSE Biology A (Gateway)

J247/03 Paper 3 Biology (Higher Tier)

## **Question Set 21**

**Multiple Choice Questions** 

**B1: Cell Level Systems** 

In DNA, which base does T (thymine) pair with? Α А С В С G D Т A Your answer [1] Which molecule is **not** a polymer? Α DNA В Lipid С Protein D Starch В Your answer [1]

3

1.

2

Insulin is a protein made of 51 amino acids.

How many bases are in the length of DNA coding for insulin?

**A** 51

**B** 102

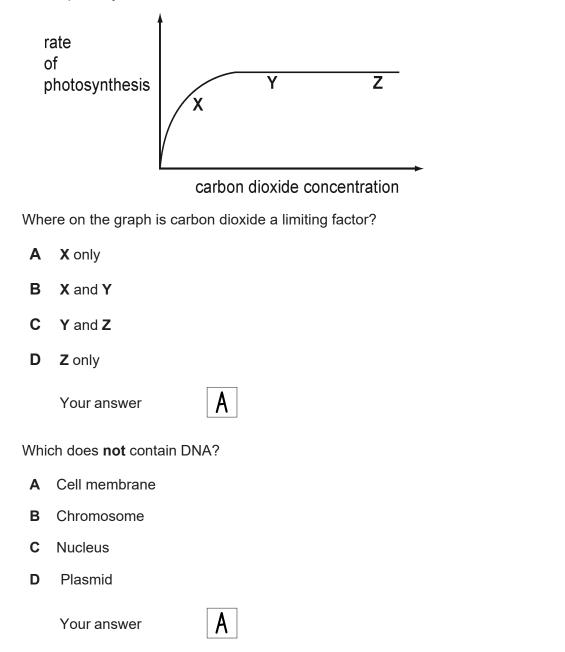
**C** 153

**D** 204

Your answer



The graph shows the effect of carbon dioxide concentration on the rate of photosynthesis.



The inverse square law in relation to light intensity (i) and distance (d) from the light source is shown by:

В

- **A** i  $\propto$  d<sup>2</sup>
- $\textbf{B} \quad i \ \propto \ 1/d^2$
- $c i^2 \propto 1/d$
- $\textbf{D} = i^2 \propto d$

Your answer

5

6

[1]

The diameter of a human egg cell is 120 µm. What is the diameter in mm?

(1  $\mu$ m = 1 × 10<sup>-3</sup> mm.) **A** 1.2 × 10<sup>-1</sup> **B** 1.2 × 10<sup>-2</sup> **C** 1.2 × 10<sup>-3</sup> **D** 1.2 × 10<sup>-4</sup>

Your answer

During protein synthesis the DNA that codes for a particular protein is copied. This copy is called mRNA.

The diagram below shows the base sequence for a section of DNA.

A

G G T G C A T A T

What would be the complementary sequence of mRNA for this section of DNA?

A C C A C G T A T A
B C C A C G U A U A
C G G T G C A T A T
D G G U G C A U A U
Your answer

Which of these structures is found in eukaryotic but not prokaryotic cells?

С

- A Cell wall
- B Cytoplasm
- C Nucleus
- D Plasmid

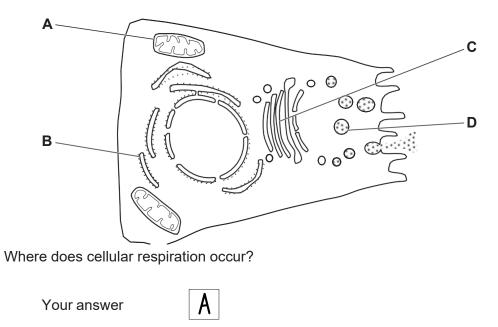
Your answer

[1]

[1]

8

This is a cell.

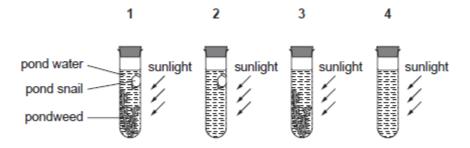


		[1]
11	A light source is placed 0.5 m from a plant. The relative light intensity falling on the	
	plant is 2 units.	

The light source is moved to 1 m away.

What is the relative light intensity falling on the plant now?

Α	0.125	ία <u>Ι</u> d²
В	0.25	$2 \propto \frac{1}{0.5^2}$ , $2 = \frac{k}{0.5^2}$ , $2 = 4k$ , $k = 0.5$
С	0.5	
D	1.0	$i = \frac{0.5}{1^2} = \underline{0.5}$
	Your answer	С



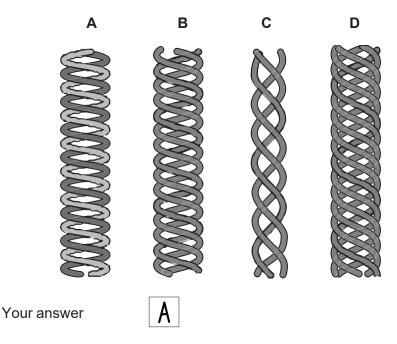
Carbon dioxide dissolves in water and forms an acid.

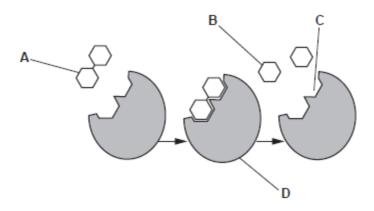
In which test tube would the water become most acidic?



13

Which structure most closely resembles DNA?





Which label represents the active site of an enzyme?

С

Your answer

15

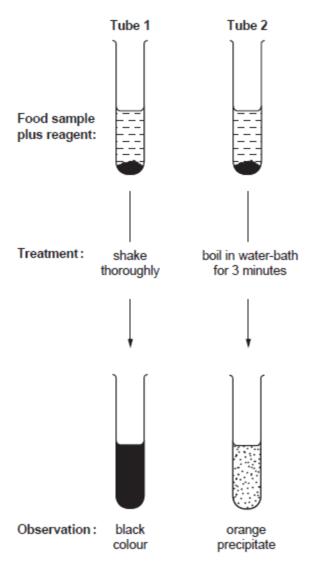
Which biological molecule is **not** a polymer?

- A Amylase
- **B** DNA
- **C** Nucleotide
- D Starch

Your answer



[1]



What do the results show in each tube?

	Tube 1	Tube 2
Α	sugar	lipid
В	starch	sugar
С	protein	sugar
D	starch	protein

Your answer

В

Aerobic respiration occurs all the time in plant cells but photosynthesis only occurs in daylight.

Why is more energy released by a plant cell during the night?

- A Photosynthesis is endothermic taking in energy and aerobic respiration is exothermic.
- **B** Photosynthesis is exothermic taking in energy and aerobic respiration is endothermic.
- **C** Aerobic respiration is exothermic taking in energy and photosynthesis is endothermic.
- **D** Aerobic respiration is endothermic taking in energy and photosynthesis is exothermic. [1]

Your answer



A cell structure measures 1 micrometre in diameter.

What is the diameter of the cell structure in metres?

- **A** 1 × 10<sup>-3</sup> metres
- **B** 1 × 10<sup>-6</sup> metres
- **C** 1 × 10<sup>-9</sup> metres
- **D** 1 × 10<sup>-12</sup> metres

Your answer



19

18

[1]

A human cell has 10000 mitochondria and a yeast cell has 10.

By how many orders of magnitude are there more mitochondria in a human cell than in a yeast cell?

A 2
B 3
C 10
D 1000

Your answer

B

[1]

## **Total Marks for Question Set 1: 19**



## **Copyright Information**

OCR is committed to seeking permission to reproduce all third-party content that it uses in its assessment materials. OCR has attempted to identify and contact all copyright holders whose work is used in this paper. To avoid the issue of disclosure of answer-related information to candidates, all copyright acknowledgements are reproduced in the OCR Copyright Acknowledgements Booklet. This is produced for each series of examinations and is freely available to download from our public website (www.ocr.org.uk) after the live examination series.

If OCR has unwittingly failed to correctly acknowledge or clear any third-party content in this assessment material, OCR will be happy to correct its mistake at the earliest possible opportunity.

For queries or further information please contact The OCR Copyright Team, The Triangle Building, Shaftesbury Road, Cambridge CB2 8EA.

OCR is part of the Cambridge Assessment Group; Cambridge Assessment is the brand name of University of Cambridge Local Examinations Syndicate (UCLES), which is itself a department of the University of Cambridge