

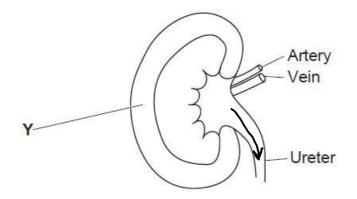
## GCSE Biology A (Gateway)

J247/01 B1-B3 and B7 Foundation (Foundation Tier)

**Question Set 14** 

Look at the diagram.

It shows a vertical section through a kidney.



(a) (i) What is the name of part Y?

[1]

[1]

Coftex

(ii) Which liquid flows through the ureter?

VIIM

(iii) Draw an arrow in the ureter showing the direction that this liquid flows. [1]

**(b)** 

The kidney is important for water balance.

The table shows the measurements of water balance for two patients in hospital.

	Volume of water (ml)	
	Patient A	Patient B
Water taken into body in food and drinks	2500	2500
Water made in the body during respiration	200	200
Total input =	2700	2700
Water lost from kidneys in the form of urine	1900	1700
Water lost through skin, lungs and digestive system	1000	1000
Total output =	2900	27.00

1

(i) Calculate the total output for Patient A and Patient B.

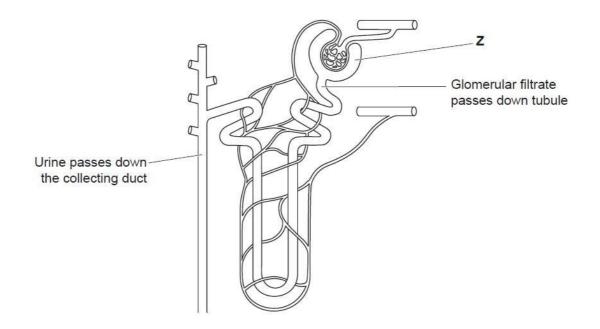
Patient B 2700 [1]

(ii) Which patient needs treatment for their kidneys? Explain the reasons for your choice.

[2]

Patient A because the total output of patient A exceeds total input. However Patient 13 input matches its input. 50 patient A is losing too much water.

(c) Look at the diagram. It shows a kidney tubule (nephron).

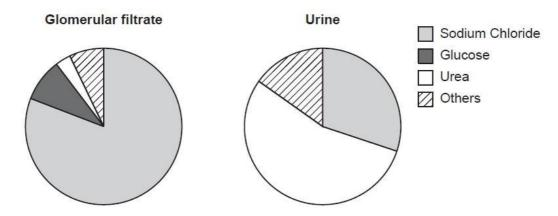


(i) What is the name of part **Z**?

Bowman's capsule

[1]

(ii) The diagram shows the composition of glomerular filtrate and urine.



What conclusions can be made about what happens between part **Z** and the collecting duct in the kidney tubule?

Use evidence from the diagram to support your answer. [3] Glucose is present in the filtrate but not in the Urine. Levels of usea are higher in the urine than glucose so glucose needs to be read sorbed and usea exacted in urine and removed from body.

**Total Marks for Question Set 14: 10** 



## **Copyright Information**

OCR is committed to seeking permission to reproduce all third-party content that it uses in its assessment materials. OCR has attempted to identify and contact all copyright holders whose work is used in this paper. To avoid the issue of disclosure of answer-related information to candidates, all copyright acknowledgements are reproduced in the OCR Copyright Acknowledgements Booklet. This is produced for each series of examinations and is freely available to download from our public website (www.ocr.org.uk) after the live examination series.

If OCR has unwittingly failed to correctly acknowledge or clear any third-party content in this assessment material, OCR will be happy to correct its mistake at the earliest possible opportunity.

For queries or further information please contact The OCR Copyright Team, The Triangle Building, Shaftesbury Road, Cambridge CB2 8EA.

OCR is part of the Cambridge Assessment Group; Cambridge Assessment is the brand name of University of Cambridge Local Examinations Syndicate (UCLES), which is itself a department of the University of Cambridge