



UNIVERSITY OF CAMBRIDGE INTERNATIONAL EXAMINATIONS International General Certificate of Secondary Education

Paper 2 Core	Octob	er/November 2008
BIOLOGY		0610/02
CENTRE NUMBER	CANDIDATE NUMBER	
CANDIDATE NAME		

Candidates answer on the Question Paper.

No Additional Materials are required.

READ THESE INSTRUCTIONS FIRST

Write your Centre number, candidate number and name on all the work you hand in.

Write in dark blue or black pen.

You may use a pencil for any diagrams or graphs.

Do not use staples, paper clips, highlighters, glue or correction fluid.

DO **NOT** WRITE IN ANY BARCODES.

Answer all questions.

At the end of the examination, fasten all your work securely together.

The number of marks is given in brackets [] at the end of each question or part question.

For Examiner's Use				
1				
2				
3				
4				
5				
6				
7				
8				
9				
10				
Total				

For Examiner's Use

This document consists of 16 printed pages.



1	(a)		e binomial naming systection by binomial name of Elepha		l living things	gives the Indian elephan	t
		Wh	ich part of this name re	fers to the genus and	which part re	fers to the species?	
		gen	ius				
		spe	cies			[1]
	(b)		e list gives the names one is followed by the bi	_	the cat family	. The common or English	1
		Bol	ocat – Lynx rufus	Cheetah – Acinony	x jubatus	Jaguar – Panthera onca	₹
			European lynx – Lyn.	x lynx	Leopard –	Panthera pardus	
		Lio	n – Panthera leo	lberian lynx – <i>Lyn</i>	x pardinus	Tiger – Panthera tigris	3
		(i)	State the common or l	English names of two	members of t	he same genus.	
			1				
			2.			[2	<u>'</u>]
		(ii)	Name the genus that I	has only one species.			
						[1]
						[Total: 4]
2	(a)	Tab	le 2.1 shows the perce	ntage of haemoglobin	that is inactiv	ated by carbon monoxide	9

2 (a) Table 2.1 shows the percentage of haemoglobin that is inactivated by carbon monoxide present in the blood of taxi drivers in a city.

Table 2.1

city taxi drivers		percentage of haemoglobin inactivated by carbon monoxide
day time	smokers	5.7
drivers	non-smokers	2.3
night time	smokers	4.4
drivers	non-smokers	1.0

(i)	The carbon monoxide in the blood of these taxi drivers comes from two sources. One source is from vehicle exhaust fumes.	For Examiner's Use
	Name the other source of carbon monoxide that may be inhaled by drivers.	
	[1]	
(ii)	Using data from Table 2.1, suggest which of these two sources contributes most to the inactivation of the haemoglobin.	
	Explain your choice.	
	source	
	explanation	
	[3]	
(iii)	Calculate the difference in the percentage of haemoglobin inactivated by carbon monoxide in day and night time taxi drivers and suggest a reason for the difference.	
	difference	
	reason	
	[2]	
(b) (i)	Name two other harmful components of cigarette smoke, apart from carbon monoxide.	
	For each, describe an effect it can have on the body of a person who smokes.	
	1. component	
	effect	
	2. component	
	effect	
	[4]	
(ii)	Suggest a possible effect that might happen to the fetus of a pregnant woman who smokes.	
	[1]	
	[Total: 11]	

After an accident at a nuclear power plant in 1986, particles containing radioactive strontium were carried like dust in the atmosphere.

These landed on grassland in many European countries.

When sheep fed on the grass they absorbed the strontium and used it in a similar way to calcium.

(a) Explain where in the sheep you might expect the radioactive strontium to become concentrated.

[2]

(b) Suggest the possible effects of the radiation, given off by the strontium, on cells in the body of the sheep.

[Total: 5]

© UCLES 2008 0610/02/O/N/08

4 Choose words from the list to complete each of the spaces in the paragraph.

Each word may be used once only and some words are not used at all.

For
Examiner's
Use

	allele	diploid	dominant	gene	haplo	id	
hetero	ozygous	homozygous	meiosis	mito	sis	recessive	
In human	s there is a c	condition known	as cystic fibros	is.			
This is co	ntrolled by a	single	which I	nas two for	ms. One	form causes	
cystic fibr	osis while th	e other does no	t.				
Gametes	are formed b	ру	. When two	humans r	eproduce	e, their gamete	es
fuse at fe	rtilisation to f	orm a	zygote.				
Neither of	f the two hun	nans has cystic	fibrosis but one	of their thr	ee childr	en does have	the
condition.	This means	that cystic fibro	sis is controlled	by a		allele and	ł
that each	of the paren	ts is	······································				[5]
						[Tot	tal: 5]

5 Fig. 5.1 shows a side view of the male reproductive system.

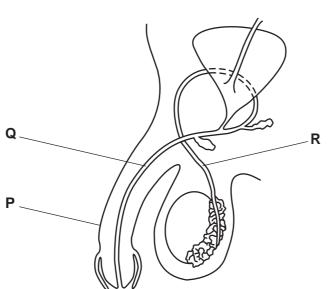


Fig. 5.1

(a)	Na	me the structures labelled P , Q and R .	
	Р		
	Q		
	R		[3]
(b)	On	Fig. 5.1,	
	(i)	label with a line and a letter S where sperm are produced,	[1]
	(ii)	label with a line and a letter T where testosterone is produced.	[1]
(c)		scribe two effects that testosterone can have on the male body during puberty.	
	2.		

d)	The human immunodeficiency virus (HIV) is a sexually transmitted virus.
	Apart from intercourse, describe two other routes by which HIV can be transmitted from human to human.
	1.
	2.
	[4]
	[Total: 11]

			8		
6	(a) Cape buffalo graze on grass. While the buffalo are grazing, two or three oxpecker birds are often seen standing on the backs of each buffalo. These birds eat ticks that are parasites on the buffalo's skin.				
		(i) Draw a pyramid of numbers to represent these feeding relationships.			
			Label the pyramid with the names of the organisms.		
		(ii)	[3] Draw a pyramid of biomass to represent the same feeding relationships. Label the trophic levels on this pyramid.		
			[2]		

(b)	Explain how the nutrition of consumers differs from that of producers.	E
	[3]	
	[Total: 8]	

7 (a) Fig. 7.1 shows the carbon cycle.

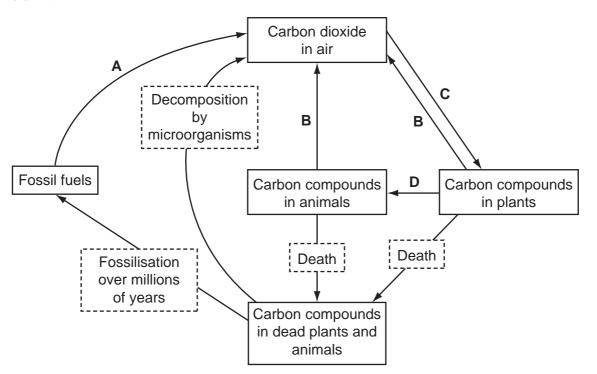


Fig. 7.1

(i) Name the processes that cause the changes shown by the arrows.

Α	
В	
С	
D	[4]

(ii) Name one type of organism that brings about decomposition.

[1]

Use

For Examiner's

(b)	Over the last few decades, the carbon dioxide concentration in the atmosphere has been rising.	For Examiner's Use
	Suggest how this has happened.	
	[3]	
	[Total: 8]	

© UCLES 2008 0610/02/O/N/08 **[Turn over**

8 Fig. 8.1 shows the bones and muscles of a human leg.



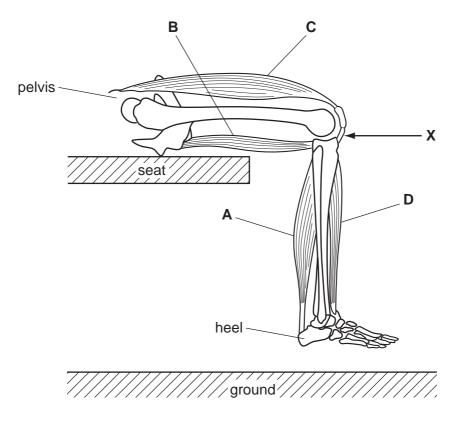


Fig. 8.1

- (a) Muscles in the leg work antagonistically.
 - (i) State which muscle is antagonistic to muscle **A**.

______[1]

(ii) Explain what is meant by antagonistic.

(b)	In I	In Fig. 8.1, the person is sitting with the foot clear of the ground.	
	If a sharp tap is given at X then the lower leg swings forwards.		
	This is a reflex action.		
	(i)	Describe the general features of any reflex action.	
		[2]	
	(ii)	If the spinal cord is cut through near the chest, this reflex action still takes place.	
		Suggest where in the central nervous system this reflex response is coordinated.	
		[1]	
(c)	In an emergency, a person might have to run suddenly and very quickly.		
	(i)	Name the hormone that the body releases in such an emergency.	
		[1]	
	(ii)	Describe three changes that occur in the body when this hormone is released in such an emergency.	
		1	
		2.	
		3.	
		[3]	
		[Total: 10]	

9 (a) Fig. 9.1 shows a root hair cell.

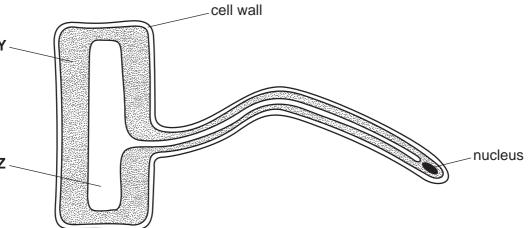


	Fig. 9.1
(i)	Name the following parts of the cell.
	Υ
	Z [2]
(ii)	The function of this cell is to absorb water and mineral ions from the soil.
	Describe one feature shown in the diagram, that is an adaptation for this function.
	[1]
(iii)	State two features of this plant cell that would not be present in a typical animal cell, such as a liver cell.
	1
	_
	2.
	[2]
(b) (i)	State what is meant by the term osmosis.
	[3]

© UCLES 2008 0610/02/O/N/08

For Examiner's Use	Explain how this process applies to the uptake of water by this cell.	(ii)
	[2]	

10	(a)	Transport in plants occurs through the vascular bundles.	
		Describe the role of phloem and xylem tissue in transport in a plant stem.	
		phloem	
		xylem	
		[4]	
	(b)	Transport in mammals is through the system of arteries and veins.	
		Describe and explain the differences between the structure of arteries and veins.	
		[4]	
		[Total: 8]	

Permission to reproduce items where third-party owned material protected by copyright is included has been sought and cleared where possible. Every reasonable effort has been made by the publisher (UCLES) to trace copyright holders, but if any items requiring clearance have unwittingly been included, the publisher will be pleased to make amends at the earliest possible opportunity.

University of Cambridge International Examinations is part of the Cambridge Assessment Group. Cambridge Assessment is the brand name of University of Cambridge Local Examinations Syndicate (UCLES), which is itself a department of the University of Cambridge.

© UCLES 2008 0610/02/O/N/08